Date of publication xxxx 00, 0000, date of current version xxxx 00, 0000. Digital Object Identifier 10.1109/ACCESS.2017.DOI

# One Size Does Not Fit All: Querying Web Polystores

# YASAR KHAN<sup>1</sup>, ANTOINE ZIMMERMANN<sup>2</sup>, ALOKKUMAR JHA<sup>1</sup>, VIJAY GADEPALLY<sup>3</sup>, MATHIEU D'AQUIN<sup>1</sup> AND RATNESH SAHAY<sup>1</sup>

<sup>1</sup>Insight Centre for Data Analytics, National University of Ireland Galway, H91AEX4 Galway, Ireland (e-mail: firstname.lastname@insight-centre.org) <sup>2</sup>Univ Lyon, MINES Saint-Étienne, CNRS, Laboratoire Hubert Curien, UMR 5516, F-42023 Saint-Étienne, France (e-mail: antoine.zimmermann@emse.fr) <sup>3</sup>Massachusetts Institute of Technology (MIT) Lincoln Laboratory, USA (e-mail: vijayg@mit.edu)

Corresponding author: Ratnesh Sahay (e-mail: ratnesh.sahay@insight-centre.org).

This publication has emanated from research supported in part by a research grant from Science Foundation Ireland (SFI) under Grant Number SFI/12/RC/2289, co-funded by the European Regional Development Fund, and by Agence Nationale de la Recherche under Grant No. ANR-14-CE24-0029.

ABSTRACT Data retrieval systems are facing a paradigm shift due to the proliferation of specialised data storage engines (SQL, NoSQL, Column Stores, MapReduce, Data Stream, Graph) supported by varied data models (CSV, JSON, RDB, RDF, XML). One immediate consequence of this paradigm shift results into data bottleneck over the Web; which means, Web applications are unable to retrieve data with the intensity at which data is being generated from different facilities. Especially in the genomics and healthcare verticals, data is growing from petascale to exascale and biomedical stakeholders are expecting seamless retrieval of these data over the Web. In this article, we argue that the bottleneck over the Web can be reduced by minimising the costly data conversion process and delegating query performance and processing loads to the specialised data storage engines over their native data models. We propose a Web-based query federation mechanism – called PolyWeb – that unifies query answering over multiple native data models (CSV, RDB, and RDF). We emphasise two main challenges of query federation over native data models: (i) devise a method to select prospective data sources – with different underlying data models – that can satisfy a given query; and (ii) query optimisation, join and execution over different data models. We demonstrate PolyWeb on a cancer genomics use-case where it is often the case that a description of biological and chemical entities (e.g., gene, disease, drug, pathways) spans across multiple data models and respective storage engines. In order to assess the benefits and limitations of evaluating queries over native data models, we evaluate PolyWeb with state-of-the-art query federation engines in terms of result completeness, source selection, and overall query execution time.

**INDEX TERMS** Databases, World Wide Web, Query Federation, Query Optimisation, Query Planning, Linked Data, SPARQL, Healthcare, and Life Sciences

#### I. INTRODUCTION

T HE database experts have predicted the demise of "One Size Fits All" approach used in the data retrieval and management solutions [1]. This prediction is now evident, as in the last couple of years several data models (e.g., text, CSV, Graph, JSON, RDB, RDF, XML) and storage engines are proliferating with overlapping requirements, use-cases, and user-bases. This is particularly true in complex domains like healthcare and life sciences (HCLS) where the organisations are facing a major shift in the data retrieval requirements. A simultaneous use of different specialised data storage engines, data models, and supporting querying mechanism is needed to retrieve data from different interacting facilities (clinical measurement, medical history, laboratory test, demographics, etc.) [2]. In the presence of "too much data" and the paradigm shift in data storage and retrieval, it is now impractical to assume that the variety of high volume data residing in specialised storage engines will first be converted to a common data model, stored in a general-purpose data storage engine, and finally be queried over the Web.

On the same challenge of combining and querying data from several repositories, the central idea of Linked Data is to publish and link a wide variety of independent Web data silos in a manner that is queryable as one connected set of data sets

supporting advanced Web uses, organisations, and scientific discoveries. The Linked Open Data (LOD) Cloud, as well as the enterprise applications of Linked Data, have shown success in connecting and querying resources across disparate data platforms [3]. There is wider availability of opensource and commercial tools that allow curating, publishing, aggregating, storing, and querying Linked Data. The typical linked data approach to query independent data silos is to convert all the underlying native data models into the RDF data model and devise querying mechanism through which these independent data silos can be queried in unison. While this approach can be practical for simpler verticals, in case of the HCLS domain it is already predicted that 2-40 exabytes of storage capacity will be needed by 2025 just for the human genomes which will continue to grow approximately 40 petabytes of additional genomic information each year [4]. Nevertheless, raw storage is not the main concern, but the amount of variant data (text, relational, stream, graph, etc.) being queried and analysed is already seen as a major hurdle in the meaningful use of this vast amount of data.

The normal federation approaches evaluate a given query over multiple data stores complying to a single data model. Recently, an atypical approach of federating queries over heterogeneous data models has been initiated - called Polystore<sup>1</sup> [5] – that exploits different data models and storage engines in their native formats, i.e., without converting them to a common data model. The early demonstrators of Polystore have shown promising outcomes in federating queries across disparate data models used in the Multiparameter Intelligent Monitoring in Intensive Care II Databases (MIMIC II) [6]. It's important to note that, the concept of Polystore is an abstract idea of unifying querying over multiple data models which can be implemented using different technologies (RDB, Web, or Semantic technologies). In this paper, we present a semantic approach, called PolyWeb, to federate query over Web polystores containing cancer and biomedical data sets. We devise a query federation approach that focuses on source selection and joins over different data models (e.g., CSV, RDB, RDF). It is an open research problem to perform join across different data models. Further, it is important to understand the gain and loss of querying over data sources<sup>2</sup> in their native data models compared to the conventional approach of querying curated data sources - from several heterogeneous sources - using a common data model. We compare PolyWeb against the state-of-the-art SPARQL query federation engines.

The rest of the paper starts with the description of a motivation scenario that requires to query over disparate cancer genomics data sets. In the related work section, query federation approaches developed using relational database and semantic web methods are discussed. We then provide a brief overview of the PolyWeb architecture and discusses in detail

PREFIX gene: <http: examp.ly="" gene=""></http:>	
PREFIX : <http: examp.ly="" schema=""></http:>	
SELECT * WHERE {	
<pre>?cnv a :CNV;</pre>	$t_1$
:chr ?chr;	$t_2$
:start ?start;	$t_3$
:end ?end;	$t_4$
:sample ?sample;	$t_5$
:gene gene:MYH7;	$t_6$
:disease ?disease;	$t_7$
<pre>:primary_site ?p_site;</pre>	$t_8$
:segment_mean ?seg_mean .	$t_9$
}	

Listing 1: Example SPARQL query

the two algorithms designed to select prospective data sets, optimise, plan and execute a given query. The correctness and complexity of the PolyWeb algorithms are also discussed. We provide an extensive evaluation of PolyWeb by comparing it with the state-of-art query federation engines. Finally, we conclude our work and provide future directions to further enhance our work.

#### **II. MOTIVATING SCENARIO - CANCER GENOMICS**

The Next Generation Sequencing (NGS) technologies are producing a massive amount of sequencing data sets. As said, there will be a top-up of approximately 40 petabytes of genomic information every year from a wide variety of data sources (hosting different databases, data formats, etc.) published by human genome research centres worldwide. Often, these data sets are published from isolated and different sequencing facilities. Consequently, the process of sharing and aggregating multi-site sequencing data sets are thwarted by issues, such as the need to discover relevant data from different sources, built scalable repositories, the automation of data linkage, the volume of the data and efficient querying mechanism. PolyWeb is motivated by the needs of the BIOOPENER project<sup>3</sup> which is aiming to link cancer and biomedical data sets providing interlinking and querying mechanisms to understand cancer progression from normal to diseased tissue with pathway components, which in turn helped to map mutations, associated phenotypes, and diseased pathways [7].

In cancer genomics, discoveries of biological and chemical entities (gene, pathway, drug, diseases, etc.) are available in several overlapping data sources containing complex genomic features, studies, and associations of such features. In order to understand the tumorigenesis, it is often the case that several genetic features, diseases, medical history, etc. are studied together. Considering the exponential growth and variety of genomics and biomedical data sets, it is impractical to assume that all these isolated and disparate data sets will be available in a single data model. In order to tap the vast knowledge locked in these data sets, it is now important to exploit them in native formats.

<sup>&</sup>lt;sup>1</sup>http://wp.sigmod.org/?p=1629

 $<sup>^2</sup>A$  data source encapsulates a data set complying to a particular data model/format (CSV, JSON, RDB, RDF, etc.)

<sup>&</sup>lt;sup>3</sup>http://bioopenerproject.insight-centre.org/

The example SPARQL query shown in Listing 1 retrieves association of a gene (MYH7) with a primary site (where tumor progression starts), disease, copy number variation (CNV), CNV location (start, end), CNV segment mean, and reported samples of patients. The CNV information gives insight into the structural variation of a gene which helps analyse the progression of the cancer tumor, ultimately impacting on the prognosis and treatment of disease. Figure 1 shows an unoptimised query plan that includes the type of databases or models (e.g., CSV, RDB, RDF) that can satisfy individual triples from three data sources. In our previous work, we developed a SPARQL federation engine - called SAFE [8] - that federates queries over genomics and clinical trial repositories represented in RDF. Similarly, in our previous work, we evaluated a wide variety of proposals (FedX, LHD, SPLENDID, FedSearch, GRANATUM, Avalanche, DAW, ANAPSID, ADERIS, DARQ, LDQPS, SIHJoin, WoDQA and Atlas) on how to execute SPARQL queries in federated settings [9]. However, we have no work to compare that federates over different native data models. Thus the motivation for our research is to investigate how to enable query federation over native data models in Web like open-world scenarios. As argued in the introduction, off-the-shelf federation engines cannot be used since they are designed to federate over a single data model. Hence following are the core research questions we address in this paper:

- How can we devise source selection in a Web like federated scenario where data sources comply with different data models?
- How can we implement a web-based query federation plan that retrieves correct and complete results from different data models?
- Can we optimise and execute the query federation plan for different native data models in a manner that allows us to compete with off-the-shelf RDF query federation engines?

The benefit of PolyWeb is two-fold: (i) It reduces the data conversion cost: a given query is executed over the native data models without converting multiple data models to a common data model. Therefore, the major advantage of PolyWeb holds in all the data retrieval scenarios where the data conversion cost is high. For instance, SPARQL-based federation engines listed in Table 1 execute a given query on the requirement (or assumption) that data sources are available in RDF; and (ii) it delegates data querying load to specialised data storage engines, instead of loading curated data from multiple data models to a general-purpose engine. In this article, we demonstrate that PolyWeb is helpful in reducing the data conversion cost and still be able to retrieve complete result sets from different native data models.

# **III. RELATED WORK**

The scenario described in the previous section touches upon three main areas: source selection, query optimisation and query execution in a federated environment. Both semantic web and relational database research communities have proposed and developed several federation systems that can unify query answering across disparate databases. The related work in these two broad areas is discussed in the following two sections.

# A. RELATIONAL DATABASES

The main focus of relational database approaches to query federation is around the closed-world enterprise settings which require a predefined number of data sources, schemas, and data sets to process queries across different business units within or between organisations. Some early [10] and more recent query federation approach [11] target the challenge of distributed query processing, distributed transactions, performance, and replica management. The database community realised the importance of managing distributed and heterogeneous databases and proposed ways to address the heterogeneity found across databases [12]. Several early data mediators [13] and middleware systems [14] – primarily based on the Global as View (GAV) and Local as View (LAV) approaches [15] - developed in the last three decades had the same motivation, namely, unifying the data retrieval and query process over different models and sources. The assumptions behind - such as availability of global schema, availability of mappings between schemas (local and global), and revising all the mappings with addition or removal of data sources - the GAV and/or LAV based approaches are too restrictive for Web like querying scenarios. Recently the database community is exploring a new perspective called Polystore [5] - to unify queries over multiple data models. The early demonstrators of Polystore have shown promising outcomes in federating queries across disparate data models used in the Multiparameter Intelligent Monitoring in Intensive Care II Databases (MIMIC II) [6], [16], [17]. Similarly, NoSQL polyglot persistence [18] style solutions [19] are proposed to query over different data models. Domain specific solutions, such as streaming and sensor data processing [20], enterprise analytics [21], social media [22] have taken initiatives to query over multiple data stores which natively support different data models.

# **B. SEMANTIC TECHNOLOGIES**

The semantic web community has proposed several query federation engines for a Web like scenario using SPARQL [9]. Table 1 shows a list of SPARQL-based federation engines and various querying features (e.g., source selection, join type, data model, code, cache, and update) supported by PolyWeb and other competing engines. Such engines accept an input query, decompose it into sub-queries, identify relevant data sources for sub-queries, send the subqueries to the individual endpoints accordingly and at the end merge the final results for the query. The aim of such engines is to find and execute optimised query plans that minimise initial latency and total query execution times. This can be achieved by several factors; (i) using accurate source selection to minimise irrelevant messages, (ii) implementing

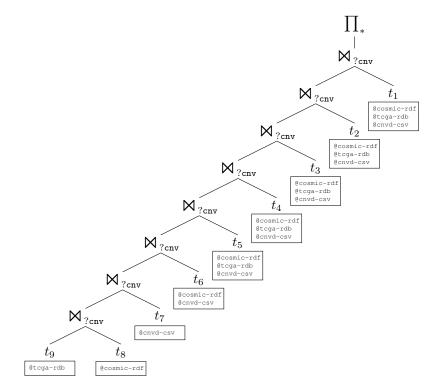


FIGURE 1: Unoptimised query plan involving three data sources and three data models (CSV, RDB, and RDF)

efficient join algorithms, (iii) and using caching techniques to avoid repeated sub-queries. Source selection is typically enabled using a local index/catalogue and/or probing sources with queries at runtime. The former approach assumes some knowledge of the content of the underlying endpoints and requires update/synchronisation strategies. However, the latter approach incurs a higher runtime cost, having to send endpoints queries to determine their relevance for various sub-queries. Thus, many engines support a hybrid approach of index and query-based source selection.

Initiatives, such as Ontology-Based Data Access (OBDA) exploit ontologies specifically for accessing relational databases (RDB) [34], [35] or semantic data lakes [36]; such initiatives are complementary to our PolyWeb proposal of querying different data models. The challenges of federating a given query over multiple data models are different in a Web like scenario. Often the data sets are selected from a large pool of prospective data sources and there is no control over the availability of complete schemas and data sets unlike enterprises where data resources are controlled. It's important to note that database research is investigating the normal federation approach (using single RDB data model) vs. Polystore-based federation implemented using database technologies [5], [37]. Similarly, in this paper we are investigating normal federation (using single RDF data model) vs. Polystore-based federation implemented using semantic technologies. The obvious extension of our work is to investigate and compare database-style implemented Polystore vs. semantic technology implemented Polystore federation. This will help the wider research communities (database,

semantic web, linked data) to understand the challenges of Polystore based query federation over different data models in a database-style enterprise like scenario vs. Web-like open scenario. To the best of our knowledge, no work has tackled the scenario of processing queries over a federation of different data models and sources; especially focusing on the source selection, optimisation, planning, and execution of a query in a Web like scenario.

## **IV. POLYWEB**

As discussed above, the query federation - either over single or multiple data models - is a well-studied problem over the last three decades. Different combination of methods (global schema, local schema, query translation, index-based, index-free, etc.) have been applied to unify query answering in a federated environment. In spite of several years of research, unfortunately in the current scenario, there is no off-the-shelf query federation engine available that functions over multiple data models in a Web environment. Our main innovation and contribution are to develop an open-source query federation engine that unifies query answering over multiple data models. Our approach is based on three key computational efforts: (i) creating mapping definitions of federated data sources; (ii) query translation between input and native queries query languages; and (iii) translation of query results. Our key aim is to reduce (or possibly avoid) the cost and effort of massive data conversion needed in a typical data warehousing and/or single data model approach for federating queries over different data sources. The PolyWeb architecture is summarised in Figure 2, which shows its four

# IEEE Access

Systems	Source Selection	Join Type	Data Model	Code	Cache	Update
ADERIS [23]	index	nested loop	RDF	X	X	X
ANAPSID [24]	query & index	adaptive	RDF	X	X	1
Avalanche [25]	query & index	distributed, merge	RDF	X	$\checkmark$	×
DARQ [26]	index	nested loop, bind	RDF	X	X	×
DAW [27]	query & index	based on underlying system	RDF	X	$\checkmark$	×
FedSearch [28]	query & index	bind, pull-based rank	RDF	X	✓	×
FedX [29]	query	nested loop, bind	RDF	X	✓	×
LHD [30]	query & index	hash, bind	RDF	X	X	×
SPLENDID [31]	query & index	hash, bind	RDF	X	X	×
HiBISCuS [32]	query & index	nested loop, bind	RDF	X	✓	1
FEDRA [33]	query & index	nested loop, bind	RDF	X	✓	1
SAFE [8]	query & index	nested loop, bind	RDF	1	1	1
PolyWeb	query & index	nested loop, bind	CSV, RDB, RDF	1	X	×

TABLE 1: Overview of existing SPARQL query federation engines

main components: (i) Source Selection: performs source selection based on the capabilities of native data sources; (ii) Query Optimisation: performs cost-effective arrangement of a query (triple patterns) in a manner that reduces query joins and remote requests on the network; (iii) Query Planning: builds a query plan based on joins found between query arguments; and (iv) Query Execution: performs the execution of sub-queries against the selected native data sources and merges the results returned. In addition to these components, PolyWeb can deal with the multiplicity of data models in the data sources by relying on mapping definitions that allow homogenising the interactions with databases in their native model. Then, the PolyWeb query federation method is presented into two algorithms, viz., Algorithm 2: PolyWeb Source Selection (SS), and Algorithm 3: PolyWeb Query Optimisation, Planning, and Execution (QOPE).

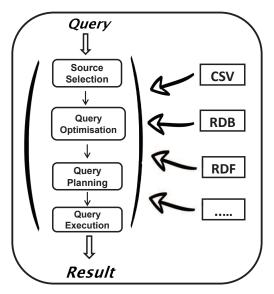


FIGURE 2: PolyWeb architecture

## A. DATA MODELS AND MAPPING DEFINITIONS

The PolyWeb approach is dealing with multiple data models. In order to provide a generic account of how we can support many data models, we provide definitions that cover many cases. The important aspects are that a data model should provide a native query language and that it is possible to translate data sets in a data model to RDF, using a mapping definition. This section clarifies these notions, starting from a description of a data model.

**Definition 1 (Data model).** A data model dm defines a set  $DS_{dm}$  of data sets that instantiate the data model, and a query language  $QL_{dm}$ . The query language allows one to pose a query  $q \in QL_{dm}$  against a data set  $D \in DS_{dm}$  to obtain a response in a result format  $RS_{dm}$ . A function  $Eval_{dm} : QL_{dm} \times DS_{dm} \rightarrow RS_{dm}$  defines what response is obtained from issuing a query against a data set.

An example of the data model is the relational model where data sets are relational databases (sets of relational tables), the query language corresponds to the relational algebra, given responses in the form of a relational table. We insist in particular on the RDF data model, where data sets are RDF graphs, that is, sets of RDF triples (s, p, o) where *s* is a blank node or an IRI, *p* is an IRI, and *o* is a blank node, an IRI, or a literal. The query language for RDF is SPARQL, which provides responses in the form of SPARQL results as defined by the SPARQL 1.1 standard [38]. We denote the RDF data model with rdf, the set of RDF graphs with  $\mathcal{G}$ , the set of SPARQL queries sparql, the set of SPARQL results as RS<sub>sparql</sub>, and the evaluation of a SPARQL query *q* against an RDF graph *G* with  $[[q]]_G$ .

In order to be able to deal with many data models in a seamless way using SPARQL-only queries, we need a way to express the translation between a data set in native data model into RDF. This is done with the notion of mapping definition that serves to define a transformation from a non-RDF data set to RDF. **Definition 2** (Mapping definition). A mapping definition *for a data model* dm *is a function* md :  $DS_{dm} \rightarrow G$ .

A mapping definition can be used to query non-RDF data sets with the SPARQL query language. Indeed, if a SPARQL query q is posed on a data set  $D \in \mathsf{DS}_{\mathsf{dm}}$  associated with a mapping definition md, then the response to the query can be defined as  $[\![q]\!]_{\mathsf{md}}(D)$ . However, this definition suggests that the data source should be completely translated to RDF according to the mapping definition, which would not be convenient when the data set is huge. Sometimes, it is not even possible to convert the source data because it is only made accessible via a query endpoint. Instead, the mapping definition should be used to define a query translation, defined as follows:

**Definition 3 (Query translation).** A query translation for a mapping definition md on a data model dm is a pair  $\langle qt_{md}, rt_{md} \rangle$  where:

- $\bullet \ \mathsf{qt}_{\mathsf{md}}:\mathsf{sparql}\to\mathsf{DS}_{\mathsf{dm}}\ \textit{and}$
- $\bullet \ \ rt_{md}: RS_{dm} \to RS_{sparql}\text{,}$

such that for all  $q \in \text{sparq}|$  and all  $D \in \mathsf{DS}_{\mathsf{dm}}$ ,  $\llbracket q \rrbracket_{\mathsf{md}(D)} = \mathsf{rt}_{\mathsf{md}}(\operatorname{Eval}_{\mathsf{dm}}(\mathsf{qt}_{\mathsf{md}}(q), D)).$ 

Mapping definitions can be written in dedicated mapping languages such R2RML [39] (for mapping relational databases to RDF), RML [40] (extending R2RML to other data models, such as XML, JSON, CSV, HTML), XS-PARQL [41] (initially for XML), SPARQL-Generate [42] (CSV, JSON, XML, HTML, CBOR), XSLT [43] (if limited to transformations that results in RDF/XML), defined as a JSON-LD [44] @context for JSON, or using the CSVW vocabulary [45] for CSV.

# **B. DATA SUMMARIES**

PolyWeb's data-summary is a light-weight index that stores minimal information about data sources. PolyWeb's datasummary generation algorithm is shown in Algorithm 1. The algorithm takes the set of all data sets as input and generates a concise data summary that enables source selection, query optimisation, planning, and evaluation. By proposing datasummary algorithm, we claim that PolyWeb has significantly improved data-summary generation times when compared to other index-based approaches, for instance, HiBISCuS [32]; this allows for faster re-computation of summaries when the underlying sources change (Table 7). The data summaries and their generation algorithm are described in the following.

We assume a set of data sets  $\mathcal{D}$  where each data set  $D \in \mathcal{D}$ belongs to different data models (e.g., rdf, rdb, csv). We denote by  $\operatorname{preds}(D) := \{p \mid \exists s, o : (s, p, o) \in D\}$  the set of all predicates in D. We denote  $\operatorname{concepts}(D) := \{o \mid \exists s, p : p = \operatorname{rdf:type} \land (s, p, o) \in D\}$  as the set of all classes referenced in D. We assume that each data set is published as an endpoint at a specific location, where  $\operatorname{loc}(D)$  denotes location (endpoint URL) of the data set D.

For each data set  $D \in \mathcal{D}$ , PolyWeb stores the following information in data summaries; (i) the endpoint or data

access point URL, denoted by loc(D), which represents the location of data set D (line 7 of Algorithm 1); (ii) a set of distinct predicates dpreds(D) in data set D (lines 9 and 16 of Algorithm 1); and finally (iii) a set of unsafe predicates  $upreds(D) \subseteq dpreds(D)$  in each data set D (lines 14 and 19 of Algorithm 1). PolyWeb's data-summaries for each data set D is computed in two steps: (i) first we compute a set of distinct predicates  $dpreds(D) \subseteq preds(D)$  for each data set D. For RDF data sets, we extract a set of distinct predicates IRIs found in a given data set D: dpreds(D) by directly querying the data set and store it locally in data summaries. In the case of non-RDF data sets, a set of mapping definitions  $md(D_1, \ldots, D_n)$  (discussed in the Section IV-C) are used to associate predicate IRIs to non-RDF data sets. The mapping definitions provide RDF view of the non-RDF data models that are stored in data summaries; and (ii) second, we compute the set of unsafe predicates  $upreds(D) \subseteq dpreds(D)$ from each data set.

PolyWeb proposes a notion of "unsafe predicate" to optimise query execution when two or more triple patterns of a BGP<sup>4</sup> are grouped together for evaluation against federated data sets (discussed in the Section IV-C). A group of triple patterns in a BGP are evaluated as a conjunctive query where all triple patterns must match together against evaluating data sets. However, in practical scenarios, a regular complete structures of triples cannot be assumed in all data sets. It is important in a setting of federated data sets, that a given query (BGP) retrieves results where triples in a data set are available, but do not reject (or eliminate) the solution because some part (or portion) of the query pattern does not match. Thanks to the SPARQL OPTIONAL construct, which does not eliminates the solution when the optional part does not match. But, it is not a straightforward task to know in advance which triple pattern(s) of a BGP might have an unmatched solution (triples) in a data set. Also, the unlimited use of optional parts in a SPARQL query could lead to high complexity [46]. The purpose of computing a subset of unsafe predicates upreds $(D) \subseteq dpreds(D)$  is to filter out all those predicates - before the actual query execution - that may have an unmatched solution (triples) in a data set. An unsafe predicate may cause result incompleteness when a triple pattern (holding the unsafe predicate) is grouped together with one or more triples patterns of a BGP.

For instance, the Listing 2 shows two example data sources (D1, D2) and their corresponding data summaries computed by the Algorithm 1 are shown in the Listing 3. The first data source (D1) describes entities (:cnv-1-E1, :cnv-2-E1, etc.) of type Copy Number Variation (CNV). The CNV information gives insight into the structural variation of a gene. The description of CNV type entities has a regular triple structure which uses following predicates: [:type, :gene, :start, :end, :sample, :chr]. However, the Triple 1.25 in the Listing 2 with object :chr-3 has no label description, which means, grouping together Pat-

<sup>&</sup>lt;sup>4</sup>A Basic Graph Pattern (BGP) is a set of Triple Patterns

# **IEEE**Access

	4	D 1 XX7 1	1 .	•	. •
Algorithm		PolyWeb	data	summaries	generation
2 Mg OI I UIIII		101, 100	uuuu	Summunes	Semeration

 $\mathbf{1} \ \mathcal{D} = \{D_1, \dots, D_n\};$ /\* Set of all data sources \*/  $2 \operatorname{loc}(\cdot);$ /\* Mapping to endpoint URLs \*/  $3 \, \mathrm{md}(D_1, \ldots, D_n);$ /\* Mapping definitions for non-RDF data sets \*/ 4  $S \leftarrow \{\};$ /\* PolyWeb summaries to be retrieved as output \*/ 5 for each  $D \in \mathcal{D}$  do /\* for each data source in  $\mathcal D$  \*/ initialise  $S_D$ ; /\* initialise data summary \*/ 6  $S_D.setURL(loc(D));$ /\* map data endpoint URLs \*/ 7 if  $D \in \mathsf{DS}_{rdf}$  then /\* if data set is RDF \*/ 8  $S_D.dpreds(D) \leftarrow \{p \in preds(D) \mid \nexists p' : p' = p \land p' \in preds(D)\}; /* find distinct predicates$ 9 in D \*/  $S_D$ .dconcepts $(D) \leftarrow \{o \in \text{concepts}(D) \mid \nexists o' : o' = o \land o' \in \text{concepts}(D)\};$ /\* find distinct 10 classes in D \*/ for each distinct classes  $C \in dconcepts(D)$  do 11  $dpred_c[C] \leftarrow \{p \in dpreds(C) \mid domain(p) \in C\};$ /\* find distinct predicates per 12 distinct class \*/ if any subject  $s \in C$  exists without a distinct predicate  $p \in dpred[C]$  then 13 /\* \*/  $S_D.add\_upreds(p);$ /\* add unsafe predicate \*/ 14 15 else /\* if data set is non-RDF \*/  $S_D$ .dpreds $(D) \leftarrow \{p \in \text{preds}(\mathsf{md}(D)) \mid \nexists p' : p' = p \land p' \in \text{preds}(\mathsf{md}(D))\}$ 16 /\* scan and add distinct predicates for D from mappings definition  $\mathsf{md}(D)$ \*/ for each distinct predicates  $p \in dpreds(D)$  do 17 **if** *corresponding column* (*p*) *in table has a NULL value* **then** 18 /\* +/  $S_D.add\_upreds(p);$ /\* add unsafe predicate \*/ 19  $S \leftarrow S \cup \{S_D\}$ 20 return S; 21 /\* Data summaries of all sources \*/

tern 1 and Pattern 2 of the example BGP-1 (in the Listing 4) will result in the elimination of solution Triple 1.25 in the data source D1.

We mark predicate :label in the data source D1 as unsafe predicate because there is at least one subject (entity) e.g., :chr-3 of the Triple 1.25, for which the predicate :label is missing and that leads to result incompleteness for queries like the BGP-1 (Listing 4). We identify such unsafe predicates early, as part of the data summary, which is further used during the query optimisation process (discussed in the Section IV-D). It is important to note that the object :chr-3 of Triple 1.25 is further described in the data source D2 in Triple 2.20. Therefore, in a federated setting, it is crucial not to eliminate solution because a matching solution may exist in other remote data sets. So, both the triple patterns of the example BGP-1 (Listing 4) should be evaluated independently without grouping them together to ensure result completeness. Similarly, :cnv-4-E1 has no sample description in data source D1 but can be found in data source D2 (Triple 2.26). Therefore grouping together Pattern 1 and Pattern 2 of the example BGP-2 will result in the unevaluated Triple 1.32 of the data source D1. In this case, : sample is the unsafe predicate. PolyWeb exploits the

unsafe predicates later at the query optimisation process to decide which triple patterns are safe to be grouped together ensuring completeness of a query result.

The unsafe predicates are computed in a four step process by the data summary Algorithm 1: (i) first the algorithm retrieves the type information (e.g., :cnv-1-E1 a :CNV) available in a data set. The data summary algorithm extracts all the distinct types (i.e., classes) that exist in a data set. For example, the data source D1 has three types: :CNV, :Chromosome and :Gene; (ii) second, the algorithm extracts a set of distinct predicates that describes entity of a particular class (type). For example, the :CNV type in data source D1 has following distinct predicates: [:type, :gene, :start, :end, :sample, :chr]; (iii) third, the algorithm scans to identify if there exist any entity (subject), where any of its predicates identified in the Step 2, is missing. If there exists a missing predicate for an entity of a particular type, then it is marked as unsafe. For example, the predicates (:label and :sample) are unsafe because they are missing for entities : chr-3 (Triple 1.25) and : cnv-4-E1 (Triple 1.27) of the data source D1. The predicates (:type, :gene, :start, :end, and :chr) that describe the entities of type :CNV are

ID	gene	start	end	sample	chr
cnv-1-E1	LCE3C	152583052	152613763	sample-1	1
cnv-2-E1	IFT172	41527	69904437	sample-2	2
cnv-3-E1	CTDSPL	37940617	37945438	sample-3	3
cnv-4-E1	CDKN2A	21918582	22388823	NULL	9

 TABLE 2: Example of tabular data (CNV Table)

marked as safe because every entity uses them. The same process is repeated for other types : Chromosome and :Gene in the data source D1. The set of unsafe predicates is empty for the data source D2, as there exists no such predicate, which is missing for any entity of its corresponding type; finally (iv) for entities whose type information is missing their corresponding predicates are considered unsafe as we cannot execute the above four steps if type (class) information is unavailable. It is not uncommon in the real-life RDF data sets that schema coreference links (e.g., :cnv-1-E1 = :CNV) are missing and therefore, PolyWeb has a limitation that it can only identify safe (or unsafe) predicates when the type information is available in a data set.

In case of the non-RDF data sets, unsafe predicates are identified by using the mapping definitions. The Table 2 shows RDF triples (data source D1) of the Listing 2 in the tabular format. In case of the tabular data set (RDB or CSV), the predicate and type information are mapped to the corresponding source (table) and column. The table or source information is available from the rr:logicalTable (R2RML mapping in the Listing 5) or rml:logicalSource values, e.g., genome:start, source is cnvd (RML mapping in Listing 6). In order to find the unsafe predicates, below three steps are executed: (i) first, distinct types (classes) and their corresponding predicates are extracted from mapping definitions. For example, genome:CNV found in the rr:subjectMap of triple map #TriplesMap1 (Listing 5) and #TriplesMap2 (Listing 6), is a distinct type; (ii) second, the corresponding predicates (genome:start) for this type (genome:CNV) is extracted from the rr:objectMap found in rr:predicateObjectMap; (iii) third, the non-RDF data sets are queried to check, if there exists a single record (row) for which any column holds a NULL value. If any column with a NULL value is found, then that particular column (or mapped predicate) is marked as unsafe. For instance, the Table 2 shows that the sample column has a NULL value in the last row, therefore, it is marked unsafe. Consequently, a triple pattern of a BGP containing the sample predicate will not be grouped together with any other triple pattern for evaluation (see BGP-2 of the Listing 4).

The indexes (loc(D), upreds(D)), and dpreds(D)) that we compute in data summary will be used in the following source selection, query optimisation, planning, and execution algorithms.

# C. SOURCE SELECTION

PolyWeb performs a predicate-based source selection where a set of relevant data sources for a given query are discovered on the match between predicates used in a basic graph pattern<sup>5</sup> (bgp) and input data sources. A single basic graph pattern is defined as a sequence of triple patterns, with optional filters. PolyWeb performs the sources selection on top of different data models and sources, e.g., SPARQL endpoints, RDB and CSV data-access points. PolyWeb relies on mapping definitions, such as R2RML [39] and RML [40] mappings to identify relevant data sources. In our work, a mapping definition provides an RDF view of non-RDF data such that non-RDF data can be queried with SPARQL. Listings 5 and 6 show example snippets of R2RML and RML mappings of our motivational scenario. For instance, the R2RML mapping shows that an RDF predicate genome : chr is mapped to a database column Chromosome in table cnv and the RML definition shows a mapping from RDF predicate genome : start to a CSV column Start\_Position of the cnvd table.

R2RML (RDB to RDF Mapping Language) [39] is a W3C standard for expressing customised mappings from relational databases to RDF. RML (RDF Mapping Language) [40] extends R2RML applicability to expressing mappings from CSV, HTML, JSON, and XML to RDF. Mappings defined using R2RML and RML are itself RDF graphs. PolyWeb employs a simple data-free <sup>6</sup> indexing mechanism where the index stores minimal information about given data sets. In the case of RDF data sets, it stores only predicate IRIs obtained from individual data set; otherwise, it exploits the mapping definitions to associate predicate IRIs to non-RDF data sets. We formalise this and present formal notations in the following definitions:

**Definition 4 (Source Selection).** In a federated query environment, given a triple pattern t of a bgp in a query Q executed against data sets D, the set of relevant sources for t in D is the set  $\mathcal{R}_t \subseteq D$  of data sets that can provide answers when queried with t. We use the notation  $\mathcal{R}_T$  to denote the family  $(\mathcal{R}_t)_{t\in T}$  for a set of triple patterns T, and use  $\mathcal{R}$  when the context does not require specifying the triple patterns.

PolyWeb uses an index of the predicates and an index of the mapping definitions for all data sets. Thanks to the mapping definitions, it is possible to identify non-RDF data sources that can return results from a SPARQL query. The

<sup>&</sup>lt;sup>5</sup>https://www.w3.org/TR/sparql11-query/#BasicGraphPatterns

<sup>&</sup>lt;sup>6</sup>index stores only predicate IRIs



#### # First data source (D1) :cnv-1-E1 rdf:type :CNV. Triple 1.1 Triple 1.2 :cnv-1-E1 :gene :LCE3C. Triple 1.3 :LCE3C rdf:type :Gene. Triple 1.4 :cnv-1-E1 :start 152583052. :cnv-1-E1 :end 152613763. Triple 1.5 Triple 1.6 :cnv-1-E1 :sample "sample-1". Triple 1.7 :cnv-1-E1 :chr :chr-1. :chr-1 rdf:type :Chromosome. Triple 1.8 :chr-1 :label "1". Triple 1.9 :cnv-2-E1 rdf:type :CNV. Triple 1.10 Triple 1.11 :cnv-2-E1 :gene :IFT172. Triple 1.12 :IFT172 rdf:type :Gene. Triple 1.13 :cnv-2-E1 :start 41527. Triple 1.14 :cnv-2-E1 :end 69904437. Triple 1.15 :cnv-2-E1 :sample "sample-2". :cnv-2-E1 :chr :chr-2. Triple 1.16 Triple 1.17 :chr-2 rdf:type :Chromosome. Triple 1.18 :chr-2 :label "2". Triple 1.19 :cnv-3-E1 rdf:type :CNV. Triple 1.20 :cnv-3-E1 :gene :CTDSPL. :CTDSPL rdf:type :Gene. Triple 1.21 :cnv-3-E1 :start 37940617. Triple 1.22 :cnv-3-E1 :end 37945438. Triple 1.23 :cnv-3-E1 :sample "sample-3". Triple 1.24 Triple 1.25 :cnv-3-E1 :chr :chr-3. :chr-3 rdf:type :Chromosome. Triple 1.26 Triple 1.27 :cnv-4-E1 rdf:type :CNV. Triple 1.28 :cnv-4-E1 :gene :CDKN2A. Triple 1.29 :CDKN2A rdf:type :Gene. :cnv-4-E1 :start 21918582. Triple 1.30 Triple 1.31 :cnv-4-E1 :end 22388823. :cnv-4-E1 :chr :chr-9. Triple 1.32 :chr-9 rdf:type :Chromosome. Triple 1.33 :chr-9 :label "9". Triple 1.34 # Second data source (D2) :cnv-1-E2 rdf:type :CNV. Triple 2.1 :cnv-1-E2 :gene :UGT2B17. Triple 2.2 :UGT2B17 rdf:type :Gene. Triple 2.3 Triple 2.4 :cnv-1-E2 :start 68494771. :cnv-1-E2 :end 68639398. Triple 2.5 Triple 2.6 :cnv-1-E2 :sample "sample-4". :cnv-1-E2 :chr :chr-4. Triple 2.7 Triple 2.8 :chr-4 rdf:type :Chromosome. :chr-4 :label "4". Triple 2.9 :cnv-2-E2 rdf:type :CNV. Triple 2.10 Triple 2.11 :cnv-2-E2 :gene :FBXL7. Triple 2.12 :FBXL7 rdf:type :Gene. Triple 2.13 :cnv-2-E2 :start 15719113. :cnv-2-E2 :end 15720369. Triple 2.14 Triple 2.15 :cnv-2-E2 :sample "sample-5". :cnv-2-E2 :chr :chr-5. Triple 2.16 Triple 2.17 :chr-5 rdf:type :Chromosome. :chr-5 :label "5". Triple 2.18 :chr-3 rdf:type :Chromosome. Triple 2.19 :chr-3 :label "3". Triple 2.20 Triple 2.21 :cnv-4-E1 rdf:type :CNV. Triple 2.22 :cnv-4-E1 :gene :CDKN2A. Triple 2.23 :CDKN2A rdf:type :Gene. Triple 2.24 :cnv-4-E1 :start 21918582. :cnv-4-E1 :end 22388823. Triple 2.25 Triple 2.26 :cnv-4-E1 :sample "sample-6".

Listing 2: Example data sources

Triple 2.27

Triple 2.28

Triple 2.29

```
# Data summaries of D-1
Distinct Predicates = [ :type, :gene, :start, :
    end, :chr, :sample, :label ]
Unsafe Predicates = [ :sample, :label ]
# Data summaries of D-2
Distinct Predicates = [ :type, :gene, :start, :
    end, :chr, :sample, :label ]
Unsafe Predicates = [ ]
```

Listing 3: Data summaries Example

# Basic Graph Pattern-1 (BGP-1)
?cnv :chr ?chr. # [D1, D2] Pattern 1
?chr :label ?label. # [D1, D2] Pattern 2
# Basic Graph Pattern-2 (BGP-2)
?cnv :chr ?chr. # [D1, D2] Pattern 1
?cnv :sample ?sample. # [D1, D2] Pattern 2

Listing 4: A federated query example

input SPARQL query is broken down into BGPs. Each BGP is decomposed into triple patterns from which we get either a bound predicate p (i.e., an IRI), or an unbound predicate (i.e., a variable). Algorithm 2 shows the source selection for a *bgp*. If the predicate is bound (tested at Line 5), then we make use of the index to select relevant sources, by querying the predicates sets of each data set; if the predicate is a variable (Line 8), we issue an ASK query to verify if the data set is relevant (Line 11).

The current version of PolyWeb supports only single BGPs (excluding constructs, such as OPTIONAL, UNION, etc.), and does not issue an ASK query in case all parts of the triple are variables. It also only supports the mapping languages R2RML and RML. We now discuss in detail the operation of the algorithm. The source selection algorithm will return a set of relevant sources for each triple pattern; these will be stored in  $\mathcal{R}_t$ . The sources relevant for each t will be kept separate in the results since different sources may be selected for the same triple pattern. In the case of Example 1, which contains one bgp with nine triple patterns. This loop will iterate once, since we have a single bgp in the example query. Lines 3–5: the algorithm proceeds by iterating over each triple pattern t contained in the set of triple patterns  $\mathcal{T}$  for the current bgp. The algorithm then extracts predicates p from each triple

```
<#TriplesMap1> a rr:TriplesMap;
rr:logicalTable [ rr:tableName "cnv" ];
rr:subjectMap [
rr:template "http://insight.org/./{id}";
rr:class genome:CNV
];
rr:predicateObjectMap [
rr:predicate genome:chr ;
rr:objectMap [ rr:column "chr" ];
].
```

```
Listing 5: R2RML mapping
```

:cnv-4-E1 :chr :chr-9.

:chr-9 :label "9".

:chr-9 rdf:type :Chromosome.



# Algorithm 2: PolyWeb source selection (SS)

1 I	$\mathcal{D},md(D_1,\ldots,D_n),bgp;$ /* data sets, m	<pre>mapping definitions, basic graph pattern */</pre>
2 J	$\mathcal{L}_t \leftarrow \{\}\ ;$	<pre>/* set of relevant data sources */</pre>
3 f	or $each \ t \in bgp$ do	/* for each triple pattern in $bgp$ */
4	$p \leftarrow p \in t \in bgp$ ;	/* get predicate from $t$ */
5	if <i>pisbound</i> then	$/\star$ if predicate is bound $\star/$
6	if $p \in \operatorname{preds}(\operatorname{md}(D_1,\ldots,D_n))$ then	<pre>/* if data sets cover predicate */</pre>
7	$\mathcal{R}_t \leftarrow \mathcal{R}_t \cup \{D\} \cup \{md(D)\}$ );	$/\star$ store the selected source and mapping
	definition for $t \star /$	
8	else	/* if predicate is unbound */
9	<b>for</b> each $(s, p, o) \in bgp$ such that p is unbound $\land$	$(s \ is \ bound \lor o \ is \ bound)$ <b>do</b>
10	for each $D \in \mathcal{D}$ do	$/\star$ for each data set $\star/$
11	if $ASK((s, p, o), D) = true$ then	<pre>/* use ASK query to check relevance */</pre>
12	$\mathcal{R}_t \leftarrow \mathcal{R}_t \cup (\{(s, p, o)\} \cup md(D));$	<pre>/* add all graphs and mapping definitions</pre>
	for $D  \star /$	

```
<#TriplesMap2> a rr:TriplesMap;
rml:logicalSource [ rml:source "cnvd" ];
rr:subjectMap [
rr:template "http://insight.org/./{id}";
rr:class genome:CNV
];
rr:predicateObjectMap [
rr:predicate genome:start;
rr:objectMap [ rml:reference "start" ]
].
```

Listing 6: RML mapping

pattern and checks whether the predicate is bound or not. Line 5-Line 7: if the predicate p is bound, then the algorithm queries whether the predicate is present in the predicates sets of each data set. In this way, it checks the presence of each predicate in all the available data sets  $\mathcal{D}$ .

In our motivating example, the predicates in the first five triple patterns are covered by all the three data sets, hence these three data sets are added to the relevance set ( $\mathcal{R}_t$ ). The predicate gene in the sixth triple pattern is covered by two data sets (CNVD and COSMIC). The predicates in last three triple patterns (i.e., disease, primary\_site and segment\_mean) are covered uniquely by three data sets (CNVD, COSMIC and TCGA). Therefore, the relevance set for the last three triple patterns contains one data set per triple pattern (e.g., disease contained in CNVD, primary\_site contained in COSMIC, and segment\_mean contained in TCGA).

In order to increase the selectivity of source selection, for a triple pattern where a predicate is unbound and subject or object is bound, the algorithm sends an ASK query to data set of RDF type to see if it may be relevant or not (*Line 11*). In our implementation, we only issue a ASK query when either the subject or object are bound, which is sufficient if we assume that the data sets are not empty. For the experiments, we rely on an implementation that do not yet allow the ASK construct to be applied to non-RDF data sources. In the future version, we plan to devise a method using "SQL EXISTS" – similar to the SPARQL ASK semantics – that can probe non-RDF data sets when predicates are unbound.

# D. POLYWEB QUERY OPTIMISATION, PLANNING AND EVALUATION

PolyWeb (Algorithm 3) creates a federated query plan against the relevant data sources and executes that plan to get results from multiple data models and merge it into a single result set. The algorithm takes relevance set  $\mathcal{R}_t$  obtained from the source selection algorithm 2 and mappings  $\mathcal{M}$  (only RML and R2RML mappings in our implementation at the time of writing), as an input and returns a merged result set  $\mathcal{RS}$  for the input SPARQL query.

## 1) Query Optimisation

We propose a predicate-based join group (PJG) method to optimise the execution of federated queries. PJG reduces the cost of federated query processing by minimising the number of local joins, a key factor which influences the evaluation of a given query. The more triple patterns are added to PJG and sent as a single query, the more local joins are minimised. FedX [29] proposed the idea of exclusive groups to combine (or group) triple patterns against a relevant data source that can satisfy them, which help minimising the local joins and the execution cost of the input query. FedX approach is index-free which exploits the SPARQL UNION construct to aggregate the partial results obtained for each triple patterns in an exclusive group. This indexfree approach of grouping the triple patterns requires a high amount of remote requests and data transferred on the network. Similarly, HiBISCuS [32] depends on FedX for the actual execution of queries, therefore, a grouping of triple patterns identified in the input SPARQL query remains the same as FedX.

**Definition 5 (Predicate-based Join Group).** Let  $T = \{t_1, ..., t_n\}$  a set of triple patterns of a BGP and for each  $t_i \in T$ ,  $\mathcal{R}_{t_i}$  be the set of relevant data sets for triple pattern  $t_i$ , as computed by Algorithm 2 from  $\mathcal{D}$  and md. We define the predicate-based join group (PJG)  $\Sigma_{R_T} = \{T \mid p \in \{\text{preds}(T) \setminus \text{upreds}(R_T)\}\}$  as the group of triple patterns T that can be evaluated against a group of relevant data sets  $R_T$ . PJG works on a condition that  $\text{preds}(T) \cap \text{upreds}(R_T) = \emptyset$ , which means that grouping of triples T is only possible when none of the predicates in preds(T) overlap with the unsafe predicates of relevant data sets  $R_T$ .

In case of FedX [29] an exclusive group can only be exploited when it contains triple patterns of size  $\geq 2$ , hence, for our motivating example FedX creates nine (9) join groups with eight (8) joins, each join group contains only one triple pattern (see Figure 1). The proposed predicate-based join group (PJG) identifies a group of triple patterns against a group of relevant data sets (unlike FedX that identifies a group of triple patterns against a single data set), which generates 6 predicate-based join groups (see Table 3) of triple patterns and 5 joins (see Figure 3) after executing the PolyWeb's query optimisation, planning and execution (QOPE) algorithm 3. Hence, PolyWeb reduces the number of local joins evaluated at the federation engine level. The group of triple patterns identified in a PJG are evaluated at relevant endpoints and the results obtained from each relevant endpoint are merged as a union. For instance,  $\Sigma_6$  is sent as single query to each relevant endpoint (i.e., COSMIC, TCGA and CNVD) and the results returned from each endpoint are merged as a union. PJG is a light-weight index-based (i.e., data summary) approach to group triple patterns of a BGP in manner that competes with normal (i.e., single data model) query federation engines and still retrieves correct and complete results from multiple native data models. PJG is created to achieve result completeness when two or more triple patterns are grouped together for evaluation over relevant data sets R. We now discuss in detail the operation of PolyWeb QOPE algorithm. For our running example query all the three data sets (namely, TCGA, COSMIC and CNVD) are identified as relevant by the SS algorithm 2.

Algorithm 3 creates predicate-based join groups  $(\sum_i)_{i=1}^n$  for triple patterns of a BGP along with their execution cost in an ascending order. The function PJG (Line 5) takes a BGP, relevant sources, distinct predicates, and unsafe predicates as parameters and generate an array of predicate-based join groups  $((\sum_i)_{i=1}^n)$  for each distinct set of data sets, and keeps the data sets associated with them. Costs are stored in a separate array (Line 7) used for ordering the predicate-based join groups (Line 8). Fundamentally, there are two ways cost be calculated [47] for the query optimisation (i) static: cost calculated based on specific patterns in a BGP before actually executing a query; and (ii) dynamic: certain portions of a query (i.e., sub-query) are executed against the data sources to calculate a more accurate cost of executing the query.

We opted for the first approach because it is less expensive computationally, as the second approach would require query and result transformations. We base our cost calculation on the variable counting approach [47]. The cost of a predicate-based join group is the sum of the costs of all triple patterns in that group (*Line 7*). The more variables there are in a triple pattern, the higher the cost is.

*Lines 9–15*: Once the predicate-based join groups  $((\sum_{i})_{i=1}^{n})$  are constructed, the algorithm iterates over them and create a federated query plan. The federated query plan is stored in  $\overrightarrow{QP}$ , which is initialised on *Line 9*. Then the algorithm starts finding join variables between the predicate-based join groups.

#### 2) Query Planning and Execution

The join variables between two predicate-based join groups, are denoted by  $\bowtie_{var}$  and is calculated at *Line 12* by identifying the common variables between them. For instance, predicate-based join groups  $\Sigma_1$  and  $\Sigma_2$  have a common variable i.e., ?cnv therefore join is possible between these two groups. The federated join is created by assigning the left and right arguments (Line 14) of a query plan. For our running example,  $\Sigma_1$  is assigned as a left argument and  $\Sigma_2$ as a right argument of the join i.e.,  $\Sigma_1 \bowtie \Sigma_2$ . Similarly, the algorithm checks for joins between the remaining predicatebased join groups and the query plan is updated accordingly. For our running example, all the five joins exist on the variable ?cnv and the prepared query plan is shown in Figure 3. Once a query plan  $(\overrightarrow{QP})$  is constructed, it starts executing in a bottom-up fashion, i.e., it starts from the leaf nodes (Line 16) and traverses up the tree until a root node is reached to generate a combined result set  $\mathcal{RS}$  for the input query. The joins are physically implemented in a nested loop bind fashion. Since two predicate-based join groups do not contain any common triple pattern, a simple implementation of nested loop bind is achieved by first materialising the left argument and binding the results of left argument with the right argument based on a set of identified join variables. As PolyWeb federates over different data models, the query execution component uses different transformations between queries and result sets. In our implementation (Translate.Query(.) in Line 19), we have the following translations (i) SPARQL to SQL: If an argument of the query plan needs to execute over RDB data set, then the argument (sub-query) is translated in the SQL format. For instance, an example SPARQL query and its translation to SQL and Apache Drill SQL queries as well as individual result sets are shown in the Figure 4. The transformation between SQL and SPARQL queries is a non-trivial task, due to the difference in semantics between them. We used the query transformation method suggested here [48] that exploits R2RML mapping definitions.

The SQL result set obtained from RDB sources are transformed back to the standard SPARQL result format; (ii) **SPARQL to Apache Drill SQL**: In case of a CSV data source the SPARQL query is translated to the SQL format IEEE Access

Algorithm 3: PolyWeb query optimisation, planning and execution (QOPE)

```
1 \ bgp, \mathcal{R}_t, \mathsf{md}; /* basic graph pattern, relevant data sources, mapping definitions */
2 dpreds(\mathcal{D}), upreds(\mathcal{D});
                                  /* distinct predicates in all data sets, unsafe predicates in
    all data sets */
3 \mathcal{RS} \leftarrow \{\};
                                                                                   /* initialise query result set */
4 \Sigma_{\mathcal{R}_T} \leftarrow \{\};
                                                        /* initialise predicate-based join group (PJG) */
   /* Step 1: Query Optimisation
                                                                                                                                         */
 (\sum_i)_{i=1}^n \leftarrow PJG(bgp, \mathcal{R}_t, dpreds(\mathcal{D}), upreds(\mathcal{D})); /* build predicate-based join groups (PJGs)
6 for each \sum_i \in (\sum_i)_{i=1}^n do
                                                                                                             /* for each PJG */
7 Costs<sub>i</sub> \leftarrow \sum_{i=1}^{n} cost(t_i \in \Sigma_i);
                                                                                                     /* where cost(t) = |var| */
8 (\sum_{i})_{i=1}^{n} \leftarrow OrderByCost((\sum_{i})_{i=1}^{n}, (Costs)_{i=1}^{n})
   /* Step 2: Query Planning
                                                                                                                                        */
9 \overrightarrow{QP} \leftarrow \{\}:
                                                                                                 /* query plan sequence */
10 for each \sum_i \in (\sum_i)_{i=1}^n do
                                                                                                             /* for each PJG */
       for each \sum_{j} \in (\sum_{i})_{i=i+1}^{n} do

| \bowtie_{var} \leftarrow findJoinVariables(\sum_{i}, \sum_{j});
                                                                                          /* for each succeeding PJG */
11
                                                                                                 /* find join variables */
12
           if \bowtie_{var} \neq \emptyset then
                                                                                                              /* join exists */
13
                leftjoin(\bowtie_l \leftarrow \sum_i) AND rightjoin(\bowtie_r \leftarrow \sum_i);
                                                                                          /* build left and right joins
14
                 arguments */
               \overrightarrow{QP} \leftarrow \overrightarrow{QP} \cup \{\bowtie_l, \bowtie_r\}
15
   /* Step 3: Query Execution
                                                                                                                                        */
16 \bowtie_{id} \leftarrow getLeafJoin(\overrightarrow{QP});
                                                                                              /* start from leaf joins */
17 while \bowtie_{id} \neq \emptyset do
                                                                      /* get join arguments (left and right) */
       \bowtie_{l,r} \leftarrow getJoin(\bowtie_{id});
18
       \bowtie_{al} \leftarrow Translate.Query(\bowtie_{l.r}, \mathsf{md});
                                                           /* translate joins to native query languages */
19
       \bowtie_{rdf} \leftarrow Translate.Result(\llbracket \bowtie_{al} \rrbracket, \mathsf{md});
                                                                              /* translate query results to RDF */
20
       \bowtie_{l,r} \leftarrow Join.Result(\bowtie_{rdf});
                                                        /* join result set to left and right arguments */
21
       \mathcal{RS} \leftarrow \mathcal{RS} \cup \{\bowtie_{l r}\};
                                                                                                    /* update result set */
22
                                                                                                                  /* next join */
       \bowtie_{id++};
23
24 return \mathcal{RS};
                                                                                                    /* return result set */
```

Predicate-based Join Group (PJG)	Triple Patterns	Data Set (Data Model)
$\Sigma_1$	$t_6$	COSMIC (RDF), CNVD (CSV)
$\Sigma_2$	$t_7$	CNVD (CSV)
$\Sigma_3$	$t_8$	COSMIC (RDF)
$\Sigma_4$	$t_9$	TCGA (RDB)
$\Sigma_5$	$t_5$	COSMIC (RDF), TCGA (RDB), CNVD (CSV)
$\Sigma_6$	$t_1, t_2, t_3, t_4$	COSMIC (RDF), TCGA (RDB), CNVD (CSV)

TABLE 3: PolyWeb: Example of Predicate-based Join group ( $\Sigma_6$ )

used by Apache Drill<sup>7</sup>. The different result sets obtained

<sup>7</sup>https://drill.apache.org/docs/sql-reference/

are transformed from its native format and aggregated in the RDF format, as shown in Listing 7. In the Figure 4, it is important to note that alignment between matching variables/terminologies ("chr' corresponds to "Chromosome", "start" corresponds to "Start\_Position") are resolved in the R2RML- /RML mappings defining ( $\mathcal{M}$ ), which is input to the *Translate.Query*(.) and *Join.Result*(.) functions.

## E. POLYWEB CORRECTNESS

The goal of Algorithms 2 and 3 is to ensure that all possible answers for each BGP in the input (i.e., the answers possible for each BGP over a local merge of all data in  $\mathcal{D}$ ) can be generated by joining the union of the results of individual triple patterns evaluated over the sources selected for those patterns. More formally, let  $\mathfrak{D}$  denote the result of merging all data sets in  $\mathcal{D}$  into a single global data set, let bgp =

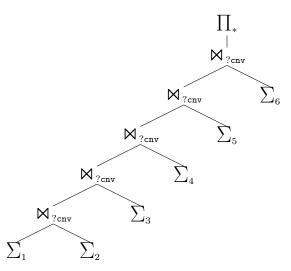


FIGURE 3: PolyWeb: Optimised federated query plan of example query

 $\{t_1, \ldots, t_n\}$  denote a BGP, and let  $[\![\mathfrak{D}]\!]_{bgp}$  denote the result of evaluating bgp over  $\mathfrak{D}$  [46]. Next let R denote the sources selected for bgp by Algorithm 2, let R(t) denote a data set selected for the triple pattern t in R, let  $RS(E_{R(t)})$  denote data set R and triple pattern t selected by the Algorithm 3 for a predicate-based join group E, and let  $[\![RS(E)]\!]_t$  denote the evaluation of triple pattern t over that predicate-based join. The correctness condition we wish to satisfy is then as follows:  $[\![\mathfrak{D}]\!]_{bgp} = [\![RS(E_1)]\!]_{t_1} \bowtie \ldots \bowtie [\![RS(E_n)]\!]_{t_n}$ .

Let us start with a base case where where all predicates are bound. In this case, the algorithm will select all data sets with matching predicates. In this case, it is not difficult to show that  $[RS(E)]_t = [\mathfrak{D}]_t$  for all  $t \in bgp$ , and thus we have that  $\llbracket \mathfrak{D} \rrbracket_{bqp} = \llbracket \mathfrak{D} \rrbracket_{t_1} \bowtie \ldots \bowtie \llbracket \mathfrak{D} \rrbracket_{t_n}$ , which is the definition of the evaluation of BGPs [46]. Likewise, if we consider cases where some predicates are not bound, again the ASK queries will filter only irrelevant data sets, where it is again not difficult to show that  $[\![RS(E)]\!]_t = [\![\mathfrak{D}]\!]_t$  for all  $t \in bgp$  in RDF type data sets. However, the source selection algorithm is unable to probe the non-rdf data sets with ASK equivalent semantic, which is a limitation that makes both the algorithms incomplete in case of the unbound predicates. Second we must highlight that a known and nontrivial obstacle to completeness in federated scenarios is presented by blank nodes [49]; hence, per the motivating example, we assume that no blank nodes are used in the data.

#### F. POLYWEB COMPLEXITY

We analyse worst-case asymptotic runtime complexity for both the algorithms. For the source selection algorithm (Algorithm 2), we will consider q to be the size of the query encoding the number of triple patterns in the union of BGP; note that with this factor, we can abstract away the presence of multiple BGPs, the number of predicate in the query, etc., since these are bounded by q. Likewise we will consider dto be the number of data sets available and by p the number of unique predicates in all data sets. For each data set, we

```
PREFIX ch: <http://examp.ly/chrom/>
```

```
PREFIX rs: <http://www.w3.org/[...]result-set#>
[ a rs:ResultSet;
rs:resultVariable "chr", "star", "end";
rs:size 3;
rdf:solution [
rs:binding
           ch:22; rs:variable "chr" ],
[ rs:value
 rs:value
           "100562016"; rs:variable "start" ],
[ rs:value "100818628"; rs:variable "end" ]
], [
rs:binding
[ rs:value ch:22; rs:variable "chr" ],
 rs:value "14513474"; rs:variable "start" ],
Г
 rs:value "18125356"; rs:variable "end" ]
I
1,
   Г
rs:binding
[ rs:value ch:22; rs:variable "chr" ],
 rs:value "22706138"; rs:variable "start" ],
Г
 rs:value "22714284"; rs:variable "end" ]
I
1
1.
```

Listing 7: Aggregated Query Result in RDF

must check that a predicate is contained in that data set. This is feasible by a Merge sort over all predicates in a *bgp* with all predicates in the data set, resulting in  $O(p \log(p))$  complexity for a given data set; and for all data sets we can more coarsely (but concisely) represent the complexity as  $O(qd((q + p) \log(q + p)))$ .

Algorithm 2 performs ASK queries – for unbound predicates – to each RDF type data set for each triple pattern matching the given criteria (bounded by q). In the general case, resolving ASK queries is NP-complete in combined complexity (considering both the size of the query and the data), even in the case that the query only contains a BGP and no features like optional and filters. However, since we only issue ASK queries with one triple pattern, and since the arity of the triple pattern is bounded, this step is feasible in (at least) time linear in the size of the data (for example, running a simple scan over all data), and so for all patterns, we have a resulting worst-case complexity of O(qt) from this part of the source selection algorithm, where t is the number of triple patterns in the BGP. Hence we can merge the above factors to give a worst-case complexity of  $O(qd(q + t) \log(q + p))$ .

In the case of the QOPE algorithm (Algorithm 3), creating the predicate-based join groups from relevant data sets R and associated triple patterns for those groups can be done by first sorting the sets of data sets, (e.g., first by cardinality then by lexicographic order of the data set IRI), which is feasible in  $O(t \log(t))$  in the worst-case with, e.g., a Merge sort implementation, then building the predicate-based joins amounts to linearly going through the sorted list. Then, finding join variables between predicate-based join groups (PJGs) can be achieved in quadratic time  $O(|E|^2)$  in the size of PJGs. Once a set of join variables are identified between the PJGs, a query plan is constructed, which is delegated to the query execution component.

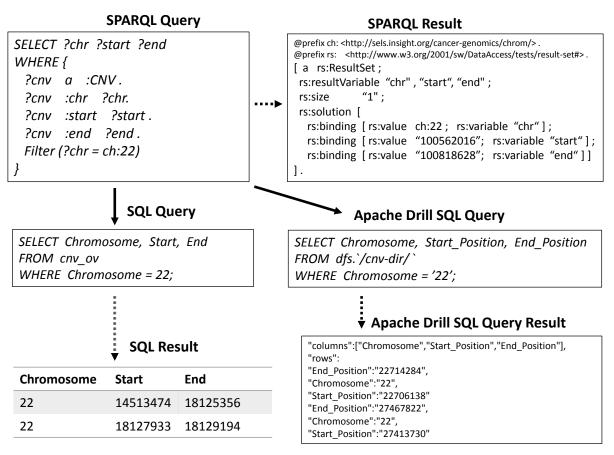


FIGURE 4: An example of query translations and results: SPARQL to SQL and Apache Drill SQL

# **V. EVALUATION**

In our Motivating Scenario section II, we introduced three core research questions:

- How can we devise source selection in a Web like federated scenario where data sources comply with different data models?
- How can we implement a web-based query federation plan that retrieves correct and complete results from different data models?
- Can we optimise and execute the query federation plan for different native data models in a manner that allows us to compete with off-the-shelf RDF query federation engines?

In terms of the first question, we have proposed the Poly-Web engine, which performs source selection based on the capabilities of native data sources and can deal with the multiplicity of data models while executing queries against those data sources; however, we have yet to see how efficient this new form of source selection performs when executing federated queries. In terms of the second question, we have proposed a query optimisation, planning and execution (QOPE) mechanism that retrieves correct query results in the presence of bound predicates (in a BGP) against different data models. We have yet to see how this optimisation compares to existing engines and completeness of the query result. For the third

question, we have applied the PolyWeb engine in two experimental settings: (i) first, PolyWeb is applied on the mix of native data models (CSV, RDB, RDF) and the two RDF query federation (FedX, HiBISCuS) engines evaluated on the same three sets of data represented in the RDF format. We selected two approaches for comparison with PolyWeb, one index free approach, i.e., FedX and one index based approach, i.e., HiBISCuS, as both are the better performing engines compared to other SPARQL query federation engines [50]; (ii) second, PolyWeb (called PolyWeb-RDF) is applied on the same three RDF data sets to understand the gain or shortcomings compared to when PolyWeb executes in the PolyStore (CSV, RDB, RDF) environment.

Along these lines, in this section, we present the results of our evaluation comparing PolyWeb with two existing SPARQL query federation engines (FedX and HiBISCuS) and when PolyWeb applied only on RDF data sets (PolyWeb-RDF) for a variety of queries along a series of metrics and aspects.

# A. EXPERIMENTAL SETUP

This section describes the experimental setup (i.e., data sets, setting, queries, and metrics) for evaluation of PolyWeb. The experimental material discussed in the following section and an implementation of PolyWeb are available online at the

# a: Data sets:

A total of three data sets, represented using different data models, are selected for experimental evaluation of PolyWeb, i.e. (i) COSMIC-CNV in RDF format; (ii) TCGA-OV-CNV in RDB format; and (iii) CNVD-CNV in CSV format, provided by COSMIC<sup>9</sup>, TCGA<sup>10</sup> and CNVD<sup>11</sup> data providers. These data sets are used in the studies conducted within the BIOOPENER project. In order to compare PolyWeb with the single data model query federation approaches (such as FedX and HiBISCuS), all the three data sets are transformed into the RDF format. An overview of the experimental datasets is given in Table 4, for instance, COSMIC-CNV consists of 37 million triples (6.54 GB size in RDF format); with equivalent 29 million database records. The "Raw Type" column represents the raw data format and the "No record" column presents the total number of records (rows) in each raw data type. The last column represents the cost ("RDFisation Time") associated with the transformation of raw data to RDF format. PolyWeb can avoid the data conversion cost (i.e., total 3 hours for 3.5 GB raw data). One of the main aims of PolyWeb is to avoid or reduce the data conversion cost in a federated environment.

# b: Setting:

RDF data sets are loaded into different Virtuoso (Open Source v.7.2.4.2) SPARQL endpoints on separate physical machines. The relational data set is loaded into a MySQL database and the CSV dataset into Apache Drill. All experiments are carried out on a local network, so that network cost remains negligible. The machines used for experiments have a 2.60 GHz Core i7 processor, 8 GB of RAM and 500 GB hard disk running a 64-bit Windows 7 OS. The database configuration parameters are described in the PolyWeb GitHub repository<sup>12</sup>.

# c: Queries:

We have designed 10 queries to evaluate and compare the performance of PolyWeb with FedX and HiBISCuS engines. Table 5 summarise the characteristics of these queries following similar dimensions to that used in the Berlin SPARQL benchmark [51], which shows that the queries have a variety of characteristics and complexity.

#### d: Metrics:

We have measured six metrics for each query type to compare the performance of PolyWeb with other federation engines; (i) data summaries generation time and compression ratio; (ii) the number of sources selected; (iii) the number of SPARQL ASK requests; (iv) the average source selection

<sup>8</sup>http://polyweb.insight-centre.org/

<sup>10</sup>https://cancergenome.nih.gov/

<sup>11</sup>http://202.97.205.78/CNVD/

<sup>12</sup>https://github.com/yasarkhangithub/PolyWeb

time; (v) the number of results returned to assess result completeness relatively and (vi) the average query execution time.

# **B. EXPERIMENTAL RESULTS**

In this section, we present the experimental results obtained for the given data sets, setting, queries and metrics discussed previously.

#### 1) Data summaries generation time and compression ratio

The method of generating data summaries for PolyWeb is compared with various state-of-the-art approaches and the comparison results are shown in Table 7. The comparison metrics used are data summaries generation time (**time**), data summaries size (**size**) and the data summaries reduction (**ratio**: computed as  $1 - \frac{\text{index size}}{\text{total dump size}}$ ).

The results of Table 7 show that the different sizes of data summaries for all approaches are much smaller than the relative size of the RDF data dump. In the case of FedX, no data summaries are created since relevant sources are determined on-the-fly at runtime. PolyWeb produces the smallest data summaries by storing only the meta-data about predicates: for RDF datasets having a raw dump size of 7 GB, PolyWeb generates data summaries of size 2 KB, achieving 99.999% reduction. It should be noted however that although in relative terms HiBISCuS produces 40 times larger data summaries, the absolute sizes of the data summaries are relatively small across both engines, where reduction rates remain above 99.9%.

Considering data summaries generation time, aside from FedX which incurs no data summaries generation costs, PolyWeb has achieved a significant performance gain over all the approaches. PolyWeb's data summaries generation time is 353 seconds as compared to 936 seconds for HiBISCuS. FedX incurs no data summaries generation cost but we suppose that PolyWeb's data summaries will reduce the load on remote endpoints and ultimately the overall query-execution time.

#### 2) Selected sources

The total number of triple pattern-wise (TP) sources selected by PolyWeb, PolyWeb-RDF, FedX and HiBISCuS for all the 10 queries are shown in Table 8. The average number of TP sources selected by each approach across all queries are depicted by the last column. FedX performs source selection using ASK queries for each triple pattern to find out which sources can actually answer an individual triple pattern. However, these sources might not contribute to the end results after performing a join between two triple patterns, i.e., after performing the join, results from some sources might be excluded. HiBISCuS, on the other hand, is a hybrid source selection approach, which uses both ASK queries and data summaries to identify the relevant sources. PolyWeb and PolyWeb-RDF return the same number of relevant sources.

The results show that, on average, PolyWeb, FedX and HiBISCuS identify the same number of sources (i.e., 10).

<sup>&</sup>lt;sup>9</sup>http://cancer.sanger.ac.uk/cosmic

Data set	№ trip	№ sub	№ pred	№ obj	RDF Data	Raw	Туре	Raw Data	№ reco	ord 1	RDFisation Ti	ime
COSMIC-CN	V 37 M	1 M	18	0.3 M	6.54 GB	C	SV	3.2 GB	29 N	1	3 Hours	
TCGA-OV-CN	NV 10 M	1.8 M	6	1.2 M	494 MB	R	DB	212 MB	2.6 N	Л	2 Minutes	
CNVD-CNV	1.7 M	0.2 M	12	1.7 M	128 MB	T	SV	34 MB	0.2 N	Л	3 Seconds	
Total	49 M	2 M	36	3 M	7 GB		-	3.5 GB	32 N	1	3 Hours (appr	ox)
Chara	cteristics	QE-1			ummary of que	ery chara	cteristics <b>QE-6</b>		QE-8	QE-	9 QE-10	
№ of P	atterns	4	5 2	5	5	5	<u> </u>	) 6	2		5 5	
Filters				1	1			1		v	/	
LIMIT	modifier			1	✓							
DISTI	NCT modifie	er	1		$\checkmark$	1	✓	<ul> <li>✓</li> </ul>	1	v	/	
			TABL	E 6: Numb	er of results re	eturned fo	or each q	uery				

TABLE 4:	Overview	of ex	perimental	data sets

					uno return		query			
Systems	QE-1	QE-2	QE-3	QE-4	QE-5	QE-6	QE-7	QE-8	QE-9	QE-10
FedX	3	603	15	1	11	64	213	91	991	1090
HiBISCuS	3	603	15	1	11	64	213	91	991	1090
PolyWeb	3	603	15	1	11	64	213	91	991	1090
PolyWeb-RDF	3	603	15	1	11	64	213	91	991	1090

TABLE 7: Data summaries generation time and compression ratio

System	Time	Size	Ratio
PolyWeb	353 s	2 KB	99.999 %
HiBISCuS	936 s	80 KB	99.998 %
FedX	0 s	0 KB	100 %

The results in Table 8 show that in some queries PolyWeb overestimate the set of sources that contribute to the final query results. This is due to the reason that PolyWeb only considers the predicate specified in the triple pattern while FedX and HiBISCuS, along with predicate, also consider subject and object specified in the triple pattern. There can be cases where a data set covers the predicate but does not cover the bound object or subject or both specified in the triple pattern. These cases are pruned by FedX, e.g., QE-4 query.

# 3) Number of SPARQL ASK requests

The total number of SPARQL ASK requests sent to perform source selection for each query are shown in Table 9. FedX, as an index-free approach, performs SPARQL ASK requests at runtime during source selection for each triple pattern in query: hence FedX must run many more ASK queries than data summaries assisted engines. HiBISCuS is a hybrid approach that utilises pre-computed data summaries as well as SPARQL ASK requests at runtime during source selection for each triple pattern in a query. Hence HiBISCuS greatly reduces the number of ASK queries used during source selection, by exploiting data summaries. On the other hand, PolyWeb uses data summaries for source selection, reverting to SPARQL ASK requests only when there is an unbound predicate in a triple pattern. The index-free approaches are flexible in scenarios where underlying sources are frequently updated, but it can incur a large cost in terms of SPARQL ASK requests used for source selection, which can in turn increase overall query execution time.

#### 4) Source selection time

The comparison of source selection time for PolyWeb, PolyWeb-RDF, FedX and HiBISCuS for each query is shown in Figure 5, where the y-axis is presented in log-scale. The rightmost set of bars compares the average source selection time over all queries. The indexes of HiBISCuS and PolyWeb remain quite small relative to total sizes of data and hence can easily be loaded into memory, where lookups can be performed in milliseconds. In the case of PolyWeb and PolyWeb-RDF, source selection is performed in less than a millisecond for all queries. On the other hand, remote ASK queries executions are orders of magnitude more costly in comparison with in-memory lookups. Hence we see that the source selection time for PolyWeb is much lower due to the reason that PolyWeb only uses ASK queries infrequently in general, as previously discussed. HiBISCuS sometimes relies on ASK queries for source selection along with index lookup.

#### 5) Result Completeness

This indicates the query results retrieved from the federated data sets. All the three engines returned the same number of results corresponding to the ten queries (Table 6). FedX and HiBISCuS are designed to retrieve complete result sets

System	QE-1	QE	-2 Q	E-3 (	)E-4	QE-5	QE-6	QE-7	QE-8	B QE	-9 QE	-10	Avg
PolyWeb	13		3	12	12	12	13	13	3	3 1	13	8	10
PolyWeb-RDF	13		3	12	12	12	13	13	3	3 1	13	8	10
FedX	12		3	11	11	12	13	13	3	3 1	13	8	10
HiBISCuS	12		3	11	11	12	13	13	2	3 1	13	8	10
System						1	QE-6			QE-9	QE-10	Avg	
PolyWeb		0	0	0	0	0	0	0	0	0	0	0	
PolyWeb	RDF	0	0	0	0	0	0	0	0	0	0	0	
FedX		15	6	15	15	6	9	18	6	12	12	11	
HiBISCu			3							3			

TABLE 8: Sum of triple-pattern-wise sources selected for each query

and therefore, it implies that PolyWeb is capable of retrieving complete set of query results from the native data models.

# 6) Query execution time

For each query, a mean query execution time was calculated for PolyWeb, PolyWeb-RDF, FedX, and HiBISCuS by running each query ten times. Figure 6 compares the overall mean query execution times, where the y-axis is log-scale. A time-out of 30 minutes on query execution; with these settings, FedX and HiBISCuS time-out in the case of three queries. On the other hand, PolyWeb timesout in one case and PolyWeb-RDF in none. Looking at query response times, apart from PolyWeb-RDF, FedX outperforms the other engines in most of the queries but in complex queries where FedX times-out, i.e., QE-6, QE-7 and QE-10, PolyWeb outperforms it. The reason behind FedX timeout is the number of intermediate results to be joined locally. PolyWeb uses a block size of one while performing nested loop bind join which results in more remote requests while performing the join and hence more response time, but still, the results are comparable considering the additional factors which PolyWeb has to cope with.

The overall query execution time of a query federation engine can be influenced by various factors, such as join type, join order selection, block and buffer size, number of remote requests, intermediate results etc. PolyWeb focuses on querying heterogeneous data models in a federated setting which requires some additional costs apart from the mentioned factors. For example, queries are translated between different query languages (SPARQL, SQL, Apache Drill SQL) on different data models and most importantly, the RDF transformation of heterogeneous query results retrieved from different sources and data sets. PolyWeb performance is still comparable, knowing that additional run-time transformation cost is added. The cost of additional factors can be seen from the query execution time (Figure 6) of PolyWeb-RDF, which is lower than PolyWeb in all the 10 queries. At the same time, PolyWeb uses optimisation factors as well, such as the predicate-based join group (PJG) that lessens the remote requests and local joins, which are the main culprits in query performance degradation in a federated setting.

Consider the case of example query (**QE-6**), where Poly-Web is way above the mark compared to FedX, making the additional costs, involved with Polystores, negligible. There are still many ways of improvements left which will be targeted in the near future to further make it to the mark, such as using dynamic cost model, parallel execution of joins and block nested bind joins (increasing block size).

#### **VI. CONCLUSION & FUTURE WORKS**

The work presented in this article is motivated in particular by the needs of the BIOOPENER project which aims at linking data across the large-scale cancer and biomedical repositories. PolyWeb's key approach is to query the vast data resources from their native data models and delegate querying load to specialised data storage engines. PolyWeb aims at reducing the expensive data conversion cost - loading curated data from multiple data models and sources to a centralised data warehouse for querying - while still being able to retrieve complete results from different native models. PolyWeb contributes on two major processes of a query federation (i) source selection: mechanism to find prospective data sets that can satisfy a given query; and (ii) query optimisation, planning, and execution: a mechanism to optimise a given query and devise an efficient plan to execute over different native data models.

PolyWeb currently exploits R2RML and RML in the query federation process but can be extended to allow other mapping languages to cover an open set of data models. Our evaluation results show that PolyWeb retrieves complete results set when compared with FedX and HiBISCuS federation engines. At the same time, PolyWeb can avoid the data conversion cost (i.e., total 3 hours for 3.5 GB raw data). While some queries reveal the overhead that the PolyWeb

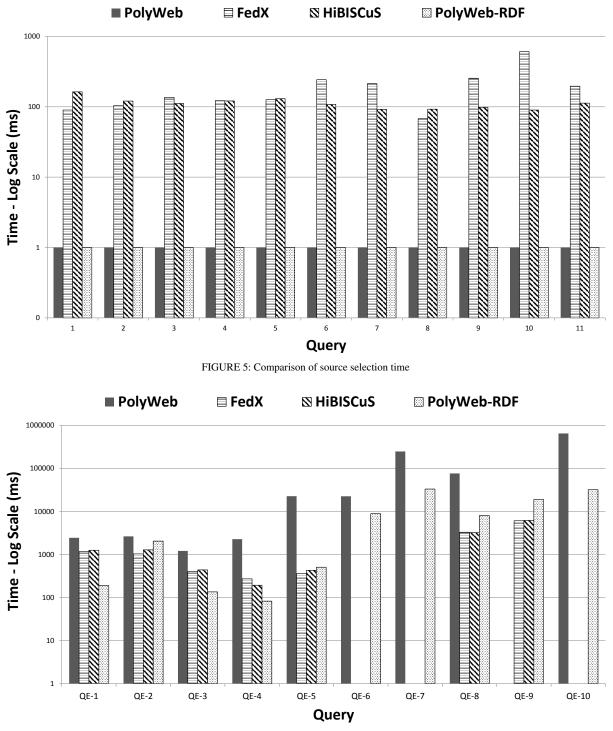


FIGURE 6: Comparison of query execution time

approach incurs, in some cases, it significantly outperforms the single data model query federation engines in terms of source and overall query execution time. This shows that in spite of the relatively basic optimisations we propose, the approach is viable already.

In our future work, there are a number of possible aspects to investigate with respect to enhancing the PolyWeb engine: (i) in addition to the basic SPARQL constructs (BGP, OPTIONAL, FILTER), we plan to implement features (e.g., support of blank nodes, variables on the predicate position) and SPARQL constructs (UNION, GROUP BY, ORDER BY etc.) often encountered in complex querying scenarios; (ii) we plan to devise a mechanism to probe non-RDF data sets at run-time in the presence of unbound predicates; (iii) the

transformation between query results (non-RDF and RDF data sets) is a non-trivial task and we plan to optimise such transformations in a more declarative fashion, such as proposed in [42]; and finally (iv) we plan to include a dynamic cost model that will further optimise the PolyWeb engine.

# ACKNOWLEDGMENT

This article is based on our previous work [52] that discussed the preliminary version of PolyWeb. This publication has emanated from research supported in part by a research grant from Science Foundation Ireland (SFI) under Grant Number SFI/12/RC/2289, co-funded by the European Regional Development Fund, and by Agence Nationale de la Recherche under Grant No. ANR-14-CE24-0029.

#### REFERENCES

- M. Stonebraker and U. Çetintemel, ""One Size Fits All": An Idea Whose Time Has Come and Gone (Abstract)," in Proceedings of the 21st International Conference on Data Engineering, ICDE 2005, 5-8 April 2005, Tokyo, Japan. IEEE Computer Society, 2005, pp. 2–11.
- [2] O. Badawi, T. Brennan, L. A. Celi, M. Feng, M. Ghassemi, A. Ippolito, A. E. Johnson, R. G. Mark, L. Mayaud, G. Moody, C. Moses, T. Naumann, V. Nikore, M. Pimentel, T. J. Pollard, M. Santos, D. J. Stone, and A. Zimolzak, "Making Big Data Useful for Health Care: A Summary of the Inaugural MIT Critical Data Conference," JMIR Medical Informatics, vol. 2, no. 2, p. e22, Aug. 2014.
- [3] M. Schmachtenberg, C. Bizer, and H. Paulheim, "Adoption of the Linked Data Best Practices in Different Topical domains," in The Semantic Web - ISWC 2014 - 13th International Semantic Web Conference, Riva del Garda, Italy, October 19-23, 2014. Proceedings, Part I, ser. Lecture Notes in Computer Science, P. Mika, T. Tudorache, A. Bernstein, C. A. Welty, C. A. Knoblock, D. Vrandecic, P. T. Groth, N. F. Noy, K. Janowicz, and C. A. Goble, Eds., vol. 8796. Springer, Oct. 2014, pp. 245–260.
- [4] Z. D. Stephens, S. Y. Lee, F. Faghri, R. H. Campbell, C. Zhai, M. J. Efron, R. Iyer, M. C. Schatz, S. Sinha, and G. E. Robinson, "Big Data: Astronomical or Genomical?" PLoS Biology, vol. 13, no. 7, pp. 1–11, 07 2015.
- [5] J. Duggan, A. J. Elmore, M. Stonebraker, M. Balzinska, B. Howe, J. Kepner, S. Madden, D. Maier, T. G. Mattson, and S. B. Zdonik, "The BigDAWG Polystore System," SIGMOD Record, vol. 44, no. 2, pp. 11– 16, 2015.
- [6] A. J. Elmore, J. Duggan, M. Stonebraker, M. Balzinska, U. Çetintemel, V. Gadepally, J. Heer, B. Howe, J. Kepner, T. Kraska, S. Madden, F. Maier, T. G. Mattson, T. Papadopoulos, J. Parkhurst, N. Tatbul, M. Vartak, and S. B. Zdonik, "A Demonstration of the BigDAWG Polystore System," Proceedings of the VLDB Endowment, vol. 8, no. 12, pp. 1908–1911, 2015.
- [7] A. Jha, Y. Khan, M. Mehdi, M. R. Karim, Q. Mehmood, A. Zappa, D. Rebholz-Schuhmann, and R. Sahay, "Towards precision medicine: discovering novel gynecological cancer biomarkers and pathways using linked data," Journal of Biomedical Semantics, vol. 8, no. 1, pp. 40:1– 40:16, 2017.
- [8] Y. Khan, M. Saleem, M. Mehdi, A. Hogan, Q. Mehmood, D. Rebholz-Schuhmann, and R. Sahay, "SAFE: SPARQL Federation over RDF Data Cubes with Access Control," Journal of Biomedical Semantics, vol. 8, no. 1, pp. 5:1–5:22, 2017.
- [9] M. Saleem, Y. Khan, A. Hasnain, I. Ermilov, and A.-C. N. Ngomo, "A finegrained evaluation of SPARQL endpoint federation systems," Semantic Web Journal, vol. 7, no. 5, pp. 493–518, 2016.
- [10] M. Stonebraker, P. M. Aoki, W. Litwin, A. Pfeffer, A. Sah, J. Sidell, C. Staelin, and A. Yu, "Mariposa: A Wide-Area Distributed Database System," The Very Large Data Base Journal, vol. 5, no. 1, pp. 48–63, 1996.
- [11] D. J. DeWitt, A. Halverson, R. V. Nehme, S. Shankar, J. Aguilar-Saborit, A. Avanes, M. Flasza, and J. Gramling, "Split query processing in polybase," in Proceedings of the ACM SIGMOD International Conference on Management of Data, SIGMOD 2013, New York, NY, USA, June 22-27, 2013, K. A. Ross, D. Srivastava, and D. Papadias, Eds. ACM Press, Jun. 2013, pp. 1255–1266.

VOLUME 4, 2016

- [12] A. P. Sheth and J. A. Larson, "Federated database systems for managing distributed, heterogeneous, and autonomous databases," ACM Computing Surveys (CSUR), vol. 22, no. 3, pp. 183–236, 1990.
- [13] G. Wiederhold, "Mediators in the Architecture of Future Information Systems," IEEE Computer, vol. 25, no. 3, pp. 38–49, 1992.
- [14] L. M. Haas, D. Kossmann, E. L. Wimmers, and Y. Yang, "Optimizing Queries Across Diverse Data Sources," in VLDB'97, Proceedings of 23rd International Conference on Very Large Data Bases, August 25-29, 1997, Athens, Greece, M. Jarke, M. J. Carey, K. R. Dittrich, F. H. Lochovsky, P. Loucopoulos, and M. A. Jeusfeld, Eds. Morgan Kaufmann, Aug. 1997, pp. 276–285.
- [15] M. Lenzerini, "Data Integration: A Theoretical Perspective," in Proceedings of the Twenty-first ACM SIGACT-SIGMOD-SIGART Symposium on Principles of Database Systems, June 3-5, Madison, Wisconsin, USA, L. Popa, S. Abiteboul, and P. G. Kolaitis, Eds. ACM Press, Jun. 2002, pp. 233–246.
- [16] T. G. Mattson, V. Gadepally, Z. She, A. Dziedzic, and J. Parkhurst, "Demonstrating the BigDAWG Polystore System for Ocean Metagenomics Analysis," in CIDR 2017, 9th Biennial Conference on Innovative Data Systems Research, Chaminade, CA, USA, January 8-11, 2017, Online Proceedings, D. J. DeWitt, D. Kossmann, A. Ailamaki, and M. Stonebraker, Eds. www.cidrdb.org, Jan. 2017.
- [17] A. E. Johnson, T. J. Pollard, H. T. Shen, L. wei H. Lehman, M. Feng, M. Ghassemi, B. Moody, P. Szolovits, L. A. Celi, and R. G. Mark, "MIMIC-III, a freely accessible critical care database," Nature, vol. 3, no. 160035, pp. 1–9, 2016.
- [18] P. Sadalage and M. Fowler, NoSQL distilled: a brief guide to the emerging world of polyglot persistence. Pearson Education, 2012.
- [19] F. Bugiotti, D. Bursztyn, A. Deutsch, I. Ileana, and I. Manolescu, "Invisible Glue: Scalable Self-Tunning Multi-Stores," in CIDR 2015, Seventh Biennial Conference on Innovative Data Systems Research, Asilomar, CA, USA, January 4-7, 2015, Online Proceedings, D. J. DeWitt, D. Kossmann, M. Balzinska, and M. Stonebraker, Eds. www.cidrdb.org, Jan. 2015.
- [20] E. Kharlamov, T. P. Mailis, K. Bereta, D. Bilidas, S. Brandt, E. Jiménez-Ruiz, S. Lamparter, C. Neuenstadt, Ö. L. Özçep, A. Soylu, C. Svingos, G. Xiao, D. Zheleznyakov, D. Calvanese, I. Horrocks, M. Giese, Y. E. Ioannidis, Y. Kotidis, R. Möller, and A. Waaler, "A semantic approach to polystores," in 2016 IEEE International Conference on Big Data, BigData 2016, Washington DC, USA, December 5-8, 2016, J. Joshi, G. Karypis, L. Liu, X. Hu, R. Ak, Y. Xia, L. Xu, A. Sato, S. Rachuri, L. H. Ungar, P. S. Yu, R. Govindaraju, and T. Suzumura, Eds. IEEE Computer Society, Dec. 2016, pp. 2565–2573.
- [21] E. Begoli, D. Kistler, and J. Bates, "Towards a heterogeneous, polystorelike data architecture for the US Department of Veteran Affairs (VA) enterprise analytics," in 2016 IEEE International Conference on Big Data, BigData 2016, Washington DC, USA, December 5-8, 2016, J. Joshi, G. Karypis, L. Liu, X. Hu, R. Ak, Y. Xia, L. Xu, A. Sato, S. Rachuri, L. H. Ungar, P. S. Yu, R. Govindaraju, and T. Suzumura, Eds. IEEE Computer Society, Dec. 2016, pp. 2550–2554.
- [22] S. Dasgupta, K. Coakley, and A. Gupta, "Analytics-driven data ingestion and derivation in the AWESOME polystore," in 2016 IEEE International Conference on Big Data, BigData 2016, Washington DC, USA, December 5-8, 2016, J. Joshi, G. Karypis, L. Liu, X. Hu, R. Ak, Y. Xia, L. Xu, A. Sato, S. Rachuri, L. H. Ungar, P. S. Yu, R. Govindaraju, and T. Suzumura, Eds. IEEE Computer Society, Dec. 2016, pp. 2555–2564.
- [23] S. J. Lynden, I. Kojima, A. Matono, and Y. Tanimura, "ADERIS: An Adaptive Query Processor for Joining Federated SPARQL Endpoints," in On the Move to Meaningful Internet Systems: OTM 2011 - Confederated International Conferences: CoopIS, DOA-SVI, and ODBASE 2011, Hersonissos, Crete, Greece, October 17-21, 2011, Proceedings, Part II, ser. Lecture Notes in Computer Science, R. Meersman, T. S. Dillon, P. Herreo, A. Kumar, M. Reichert, L. Qing, B. C. Ooi, E. Damiani, D. C. Schmidt, J. White, M. Hauswirth, P. Hitzler, and M. K. Mohania, Eds., vol. 7045. Springer, Oct. 2011, pp. 808–817.
- [24] M. Acosta, M. Vidal, T. Lampo, J. Castillo, and E. Ruckhaus, "ANAP-SID: An Adaptive Query Processing Engine for SPARQL Endpoints," in The Semantic Web - ISWC 2011 - 10th International Semantic Web Conference, Bonn, Germany, October 23-27, 2011, Proceedings, Part I, ser. Lecture Notes in Computer Science, L. Aroyo, C. A. Welty, H. Alani, J. Taylor, A. Bernstein, L. Kagal, N. F. Noy, and E. Blomqvist, Eds., vol. 7031. Springer, Oct. 2011, pp. 18–34.
- [25] C. Basca and A. Bernstein, "Avalanche: Putting the Spirit of the Web back into Semantic Web Querying," in Proceedings of the ISWC 2010 Posters & Demonstrations Track: Collected Abstracts, Shanghai, China,

November 9, 2010, ser. CEUR Workshop Proceedings, A. Polleres and H. Chen, Eds., vol. 658. Sun SITE Central Europe (CEUR), Oct. 2010. [Online]. Available: http://ceur-ws.org/Vol-1035/iswc2013\_poster\_14.pdf

- [26] B. Quilitz and U. Leser, "Querying Distributed RDF Data Sources with SPARQL," in The Semantic Web: Research and Applications, 5th European Semantic Web Conference, ESWC 2008, Tenerife, Canary Islands, Spain, June 1-5, 2008, Proceedings, S. Bechhofer, M. Hauswirth, J. Hoffmann, and M. Koubarakis, Eds., vol. 5021. Springer, Jun. 2008, pp. 524–538.
- [27] M. Saleem, A.-C. N. Ngomo, J. X. Parreira, H. F. Deus, and M. Hauswirth, "DAW: Duplicate-AWare Federated Query Processing over the Web of Data," in The Semantic Web - ISWC 2013 - 12th International Semantic Web Conference, Sydney, NSW, Australia, October 21-25, 2013, Proceedings, Part I, ser. Lecture Notes in Computer Science, H. Alani, L. Kagal, A. Fokoue, P. T. Groth, C. Biemann, J. X. Parreira, L. Aroyo, N. F. Noy, C. A. Welty, and K. Janowicz, Eds., vol. 8218. Springer, Oct. 2013, pp. 574–590.
- [28] A. Nikolov, A. Schwarte, and C. Hütter, "FedSearch: Efficiently Combining Structured Queries and Full-Text Search in a SPARQL Federation," in The Semantic Web - ISWC 2013 - 12th International Semantic Web Conference, Sydney, NSW, Australia, October 21-25, 2013, Proceedings, Part I, ser. Lecture Notes in Computer Science, H. Alani, L. Kagal, A. Fokoue, P. T. Groth, C. Biemann, J. X. Parreira, L. Aroyo, N. F. Noy, C. A. Welty, and K. Janowicz, Eds., vol. 8218. Springer, Oct. 2013, pp. 427–443.
- [29] A. Schwarte, P. Haase, K. Hose, R. Schenkel, and R. A. Schmidt, "FedX: A Federation Layer for Distributed Query Processing on Linked Open Data," in The Semanic Web: Research and Applications - 8th Extended Semantic Web Conference, ESWC 2011, Heraklion, Crete, Greece, May 29 - June 2, 2011, Proceedings, Part II, ser. Lecture Notes in Computer Science, G. Antoniou, M. Grobelnik, E. P. B. Simperl, B. Parsia, D. Plexousakis, P. D. Leenheer, and J. Z. Pan, Eds., vol. 6644. Springer, May 2011, pp. 481–486.
- [30] X. Wang, T. Tiropanis, and H. C. Davis, "LHD: Optimising Linked Data Query Processing Using Parallelisation," in Proceedings of the WWW2013 Workshop on Linked Data on the Web, Rio de Janeiro, Brazil, 14 May, 2013, ser. CEUR Workshop Proceedings, C. Bizer, T. Heath, T. Berners-Lee, M. Hausenblas, and S. Auer, Eds., vol. 996. Sun SITE Central Europe (CEUR), May 2013. [Online]. Available: http://ceur-ws.org/Vol-996/papers/ldow2013-paper-06.pdf
- [31] O. Görlitz and S. Staab, "SPLENDID: SPARQL Endpoint Federation Exploiting VOID Descriptions," in Proceedings of the Second International Workshop on Consuming Linked Data (COLD2011), Bonn, Germany, October 23, 2011, ser. CEUR Workshop Proceedings, O. Hartig, A. Harth, and J. F. Sequeda, Eds., vol. 782. Sun SITE Central Europe (CEUR), Apr. 2011. [Online]. Available: http://ceur-ws.org/Vol-996/papers/GoerlitzAndStaab\_COLD2011.pdf
- [32] M. Saleem and A.-C. N. Ngomo, "HiBISCuS: Hypergraph-Based Source Selection for SPARQL Endpoint Federation," in The Semantic Web: Trends and Challenges - 11th International Conference, ESWC 2014, Anissaras, Crete, Greece, May 25-29, 2014. Proceedings, ser. Lecture Notes in Computer Science, V. Presutti, C. d'Amato, F. Gandon, M. d'Aquin, S. Staab, and A. Tordia, Eds., vol. 8465. Springer, May 2014, pp. 176–191.
- [33] G. Montoya, H. SkafMolli, P. Molli, and M. Vidal, "Federated SPARQL Queries Processing with Replicated Fragments," in The Semantic Web - ISWC 2015 - 14th International Semantic Web Conference, Bethlehem, PA, USA, October 11-15, 2015, Proceedings, Part I, ser. Lecture Notes in Computer Science, M. Arenas, Ó. Corcho, E. P. B. Simperl, M. Strohmaier, M. d'Aquin, K. Srinivas, P. T. Groth, M. Dumontier, J. Heflin, K. Thirunarayan, and S. Staab, Eds., vol. 9366. Springer, Oct. 2015, pp. 36–51.
- [34] M. Rodríguez-Aguilar, R. Kontchakov, and M. Zakharyaschev, "Ontology-Based Data Access: Ontop of Databases," in The Semantic Web - ISWC 2013 - 12th International Semantic Web Conference, Sydney, NSW, Australia, October 21-25, 2013, Proceedings, Part I, ser. Lecture Notes in Computer Science, H. Alani, L. Kagal, A. Fokoue, P. T. Groth, C. Biemann, J. X. Parreira, L. Aroyo, N. F. Noy, C. A. Welty, and K. Janowicz, Eds., vol. 8218. Springer, Oct. 2013, pp. 558–573.
- [35] M. Bienvenu, B. ten Cate, C. Lutz, and F. Wolter, "Ontology-based data access: a study through disjunctive datalog, CSP, and MMSNP," in Proceedings of the 32nd ACM SIGMOD-SIGACT-SIGART Symposium on Principles of Database Systems, PODS 2013, New York, NY, USA -

June 22 - 27, 2013, R. Hull and W. Fan, Eds. ACM Press, Jun. 2013, pp. 213–224.

- [36] S. Auer, S. Scerri, A. Versteden, E. Pauwels, A. Charalambidis, S. Konstantopoulos, J. Lehmann, H. Jabeen, I. Ermilov, G. Sejdiu et al., "The bigdataeurope platform–supporting the variety dimension of big data," in Web Engineering: 17th International Conference, ICWE 2017, Rome, Italy, June 5-8, 2017, Proceedings, vol. 10360. Springer, 2017, p. 41.
- [37] V. Gadepally, H. Chen, J. Duggan, A. J. Elmore, B. Haynes, J. Kepner, S. Madden, T. G. Mattson, and M. Stonebraker, "The BigDAWG polystore system and architecture," in 2016 IEEE High Performance Extreme Computing Conference, HPEC 2016, Waltham, MA, USA, September 13-15, 2016. IEEE Computer Society, Sep. 2016, pp. 1–6.
- [38] S. Harris and A. Seaborne, "SPARQL 1.1 Query Language, W3C Recommendation 21 March 2013," World Wide Web Consortium, W3C Recommendation, Mar. 21 2013. [Online]. Available: http: //www.w3.org/TR/2013/REC-sparql11-query-20130321/
- [39] S. Das, S. Sundara, and R. Cyganiak, "R2RML: RDB to RDF Mapping Language," World Wide Web Consortium, W3C Recommendation, Sep. 27 2012. [Online]. Available: http://www.w3.org/TR/2012/REC-r2rml-20120927/
- [40] A. Dimou, M. V. Sande, P. Colpaert, R. Verborgh, E. Mannens, and R. V. de Walle, "RML: A Generic Language for Integrated RDF Mappings of Heterogeneous Data," in Proceedings of the Workshop on Linked Data on the Web, co-located with the 23rd International World Wide Web Conference (WWW 2014), Seoul, Korea, April 8, 2014, ser. CEUR Workshop Proceedings, C. Bizer, T. Heath, S. Auer, and T. Berners-Lee, Eds., vol. 1184. Sun SITE Central Europe (CEUR), Apr. 2014. [Online]. Available: http://ceur-ws.org/Vol-1184/ldow2014\_paper\_01.pdf
- [41] A. Polleres, T. Krennwallner, N. Lopes, J. Kopecký, and S. Decker, "XSPARQL Language Specification," World Wide Web Consortium, W3C Member Submission, Jan. 20 2009. [Online]. Available: http://www.w3. org/Submission/2009/SUBM-xsparql-language-specification-20090120/
- [42] M. Lefrançois, A. Zimmermann, and N. Bakerally, "A SPARQL Extension for Generating RDF from Heterogeneous Formats," in The Semantic Web - 14th International Conference, ESWC 2017, Portorož, Slovenia, May 28 - June 1, 2017, Proceedings, Part I, ser. Lecture Notes in Computer Science, E. Blomqvist, D. Maynard, A. Gangemi, R. Hoekstra, P. Hitzler, and O. Hartig, Eds., vol. 10249. Springer, May 2017, pp. 35–50.
- [43] M. Kay, "XSL Transformations (XSLT) Version 3.0 W3C Recommendation 8 June 2017," World Wide Web Consortium, W3C Recommendation, Jun. 8 2017. [Online]. Available: http://www.w3.org/TR/2017/REC-xslt-20170608/
- [44] M. Sporny, G. Kellogg, and M. Lanthaler, "JSON-LD 1.0, A JSON-based Serialization for Linked Data, W3C Recommendation 16 January 2014," World Wide Web Consortium, Tech. Rep., Jan. 16 2014. [Online]. Available: http://www.w3.org/TR/2014/REC-json-ld-20140116/
- [45] J. Tennison and G. Kellogg, "Metadata Vocabulary for Tabular Data, W3C Recommendation 17 December 2015," World Wide Web Consortium, W3C Recommendation, Dec. 17 2015. [Online]. Available: http://www.w3.org/TR/2015/REC-tabular-metadata-20151217/
- [46] J. Pérez, M. Arenas, and C. Gutiérrez, "Semantics and complexity of SPARQL," ACM Transaction on Database Systems, vol. 34, no. 3, pp. 16:1–16:45, 2009.
- [47] M. Stocker, A. Seaborne, A. Bernstein, C. Kiefer, and D. Reynolds, "SPARQL basic graph pattern optimization using selectivity estimation," in Proceedings of the 17th International Conference on World Wide Web, WWW 2008, Beijing, China, April 21-25, 2008, J. Huai, R. Chen, H. Hon, Y. Liu, W. Ma, A. Tomkins, and X. Zhang, Eds. ACM Press, Apr. 2008, pp. 595–604.
- [48] M. Rodríguez-Aguilar and M. Rezk, "Efficient SPARQL-to-SQL with R2RML mappings," Journal of Web Semantics, vol. 33, pp. 141–169, 2015.
- [49] A. Stolpe and J. Halvorsen, "Distributed query processing in the presence of blank nodes," Journal of Web Semantics, vol. 8, no. 6, pp. 1001–1021, 2017.
- [50] M. Saleem, A. Hasnain, and A.-C. N. Ngomo, "Largerdfbench: a billion triples benchmark for sparql endpoint federation," Journal of Web Semantics, vol. 48, pp. 85–125, 2018.
- [51] C. Bizer and A. Schultz, "The Berlin SPARQL Benchmark," International Journal of Semantic Web and Information Systems, vol. 5, no. 2, pp. 1–24, 2009.
- [52] Y. Khan, A. Zimmermann, A. Jha, D. Rebholz-Schuhmann, and R. Sahay, "Querying web polystores," in 2017 IEEE International Conference on Big Data, BigData 2017, Boston, MA, USA, December 11-14, 2017,

J. Nie, Z. Obradovic, T. Suzumura, R. Ghosh, R. Nambiar, C. Wang, H. Zang, R. A. Baeza-Yates, X. Hu, J. Kepner, A. Cuzzocrea, J. Tang, and M. Toyoda, Eds. IEEE Computer Society, Dec. 2017, pp. 3190–3195.

- [53] J. Joshi, G. Karypis, L. Liu, X. Hu, R. Ak, Y. Xia, L. Xu, A. Sato, S. Rachuri, L. H. Ungar, P. S. Yu, R. Govindaraju, and T. Suzumura, Eds., 2016 IEEE International Conference on Big Data, BigData 2016, Washington DC, USA, December 5-8, 2016. IEEE Computer Society, Dec. 2016.
- [54] H. Alani, L. Kagal, A. Fokoue, P. T. Groth, C. Biemann, J. X. Parreira, L. Aroyo, N. F. Noy, C. A. Welty, and K. Janowicz, Eds., The Semantic Web - ISWC 2013 - 12th International Semantic Web Conference, Sydney, NSW, Australia, October 21-25, 2013, Proceedings, Part I, ser. Lecture Notes in Computer Science, vol. 8218. Springer, Oct. 2013.



VIJAY GADEPALLY is a senior scientist at the Massachusetts Institute of Technology (MIT) Lincoln Laboratory and works closely with the Computer Science and Artificial Intelligence Laboratory (CSAIL). Vijay holds a M.Sc. and PhD in Electrical and Computer Engineering from The Ohio State University and a B.Tech degree in Electrical Engineering from the Indian Institute of Technology, Kanpur. Vijay has previously served as the President of the Council of Graduate Stu-

dents and Chairperson of the Student Commercialization Board at The Ohio State University. Vijay has also been the National Director of Employment Concerns for the National Association of Graduate-Professional Students. In 2017, Vijay received the Early Career Technical Achievement Award at MIT Lincoln Laboratory and was named to AFCEA's inaugural 40 under 40 list. In 2011, Vijay received an Outstanding Graduate Student Award at The Ohio State University.



YASAR KHAN is PhD student and Research Assistant with the Insight Centre for Data Analytics, National University of Ireland Galway. He received his MS in Information Technology and Bachelor's in Computer Science from National University of Science and Technology, Pakistan in 2011 and University of Peshawar, Pakistan in 2007, respectively.



ANTOINE ZIMMERMANN graduated from the École Nationale Supérieure d'Informatique et de Mathématiques Appliquées de Grenoble (EN-SIMAG) and got a Master of Science from the Université Joseph Fourier, Grenoble, France. He hold a Doctorate in Computer Science from Université Joseph Fourier, where he defended in October 2008. Between February 2009 and September 2010, he worked at the Digital Enterprise Research Institute (now Insight NUI Galway), at the Na-

tional University of Ireland, Galway. Between October 2010 and August 2011, he was a lecturer at Institut Nationale de Sciences Appliquées de Lyon (INSA Lyon) and a researcher at Laboratoire d'InfoRmatique en Image et Systéme dâĂŹinformation (LIRIS). Since September 2011, he is teaching at École des Mines de Saint-Étienne and is a member of Institut Henri Fayol. He conducts his research in Laboratoire Hubert Curien as part of the research group Connected Intelligence.



ALOKKUMAR JHA is PhD student with the Insight Centre for Data Analytics, National University of Ireland Galway. His primary work focuses on biomedical data analytics, graph pattern mining and machine learning predictions. He worked in various organizations, such as Harvard University, Tata Cancer Hospital, UC Davis and SAP Labs, where he covered a range of areas, such as Databases, Graph Theory, Pattern Mining and Deep Learning algorithms. He also served as HL7

group for genomics and clinical data integration.



MATHIEU D'AQUIN is a Professor of Informatics specialised in data analytics and semantic technologies at the Insight Centre for Data Analytics, National University of Ireland Galway. He was previously Senior Research Fellow at the Knowledge Media Institute of the Open University, where I led the Data Science Group. He is leading research and development activities around the meaningful sharing and exploitation of distributed information. He has worked on applying the tech-

nologies coming out of my research, especially Semantic Web/Linked Data technologies, in various domains including medicine, education especially through learning analytics, Smart Cities and the Internet of Things, personal data management, etc.



RATNESH SAHAY is the head of Semantics in eHealth and Life Sciences (SeLS) research group at the Insight Centre for Data Analytics, National University of Ireland Galway. He received his Bachelor's Degree in Information Technology from the University of Southern Queensland, Australia, in 2002. He received his MS with specialisation in Distributed Systems from the KTH Royal Institute of Technology, Sweden, in 2006. He received his PhD in Computer Science with

the specialisation in healthcare informatics from the National University of Ireland, Galway, in 2012. He has 12 + years working/research experiences in the healthcare and life sciences domain. He has been active and leading European and National R&D projects with emphasis on e-health and Semantic Interoperability. He is a member of the W3C OWL 2, W3C HCLS, and HL7 working groups. He previously served as member of the OASIS SEE Technical Committee.

...